

Lot: 8 246 Wise Street Wainuiomata Stage 1





Wayne Barton Licensed Real Estate Salesperson wayne@redcoats.co.nz 021 744 116









Wayne Barton Licensed Real Estate Salesperson wayne@redcoats.co.nz 021 744 116





Lot: 8
Site Map

Site Area: 402m²







Wayne Barton Licensed Real Estate Salesperson wayne@redcoats.co.nz 021 744 116



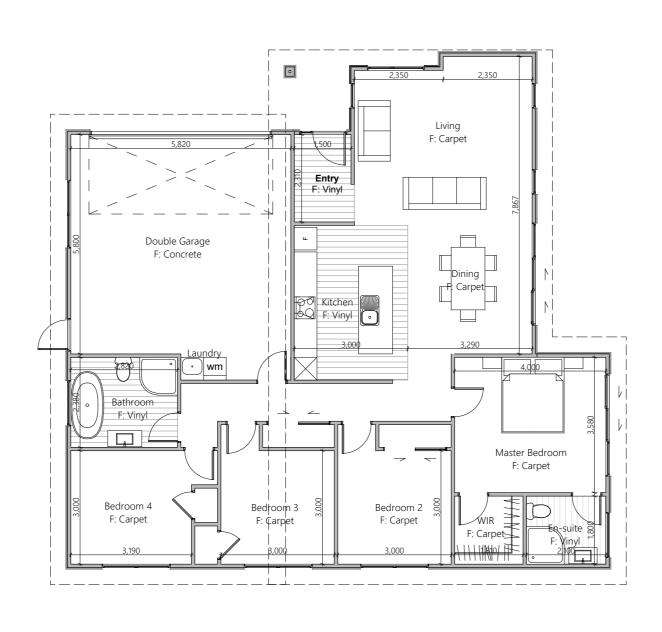




Floor Plan
Floor Area: 162m²

Cladding 1: Linear Wetherboard Horizontal Cedar

Roofing: Corrugate



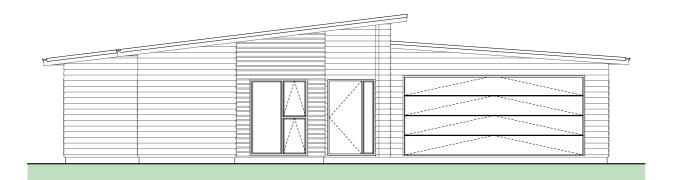




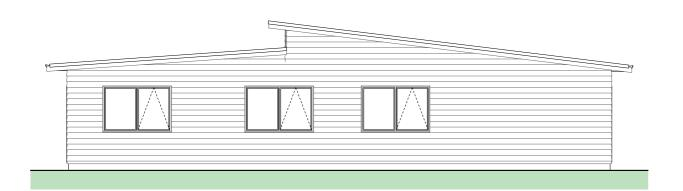


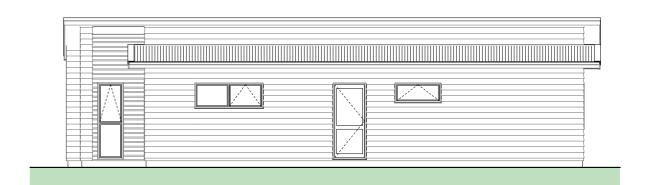










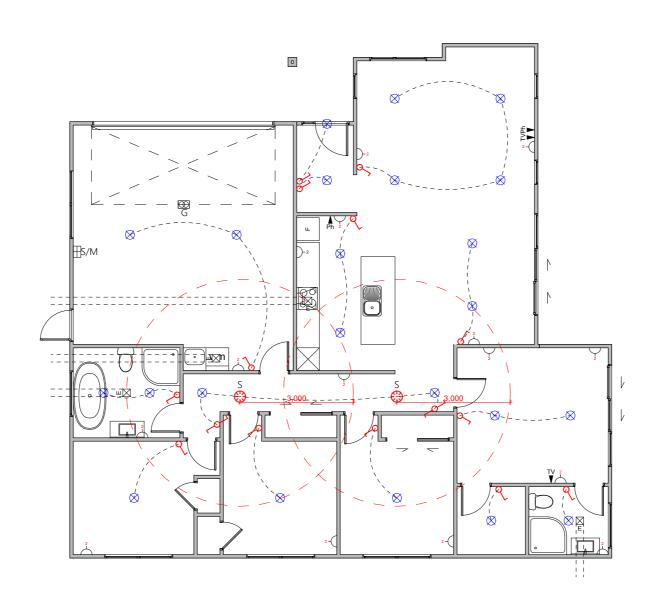




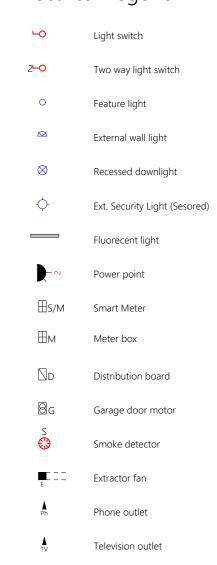








Electrical Legend

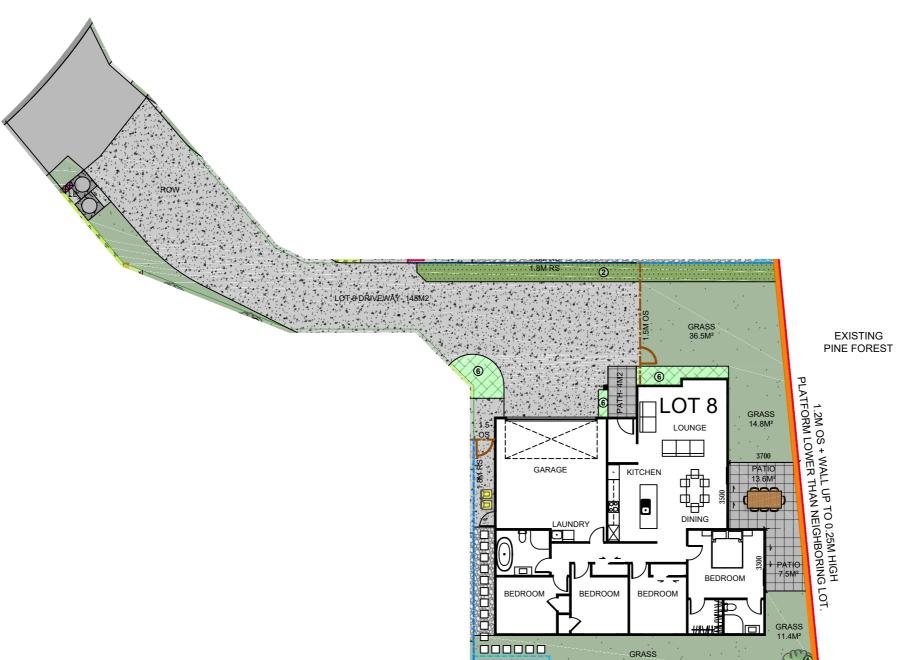












GRASS JL 30.6M²

2.0M EX FENCE BEHIND WALL UP TO 0.45M (1.55M FENCE HEIGHT VISIBLE FROM LOT).

PLATFORM HIGHER THAN NEIGHBORING LOT.

KEY DESCRIPTION FRUIT TREEKOWHAI TITOKI HOHERIA RIBBONWOOD
PLANT
ATTRIBUTES:
-FEATURE
TREE

TYPE 2 PLANT SELECTION OPTIONS (OR SIMILAR):

| DESCRIPTION | COROKIA | GRISELINIA | PITTOSPORUM
| PLANT | ATTRIBUTES:
| - EVERGREEN | - HEDGING | SELECTION |

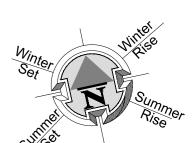
TYPE 6 PLANT SELECTION OPTIONS (OR SIMILAR):

KEY DESCRIPTION ANEMANTHELE LARTHROPODIUM COPROSMA LESSONIANA WIND GRASS' WIND G

CONTRACTOR TO ENSURE PLANTS SELECTED FOR GARDENS WITHIN 2.5M OF DRIVEWAYS HAVE A MATURE SIZE OF 1M MAXIMUM.



Wayne Barton Licensed Real Estate Salesperson wayne@redcoats.co.nz 021 744 116



Lot: 8

Landscape Plan

١		GRASS		
ł	in (i)	BRUSHED FINISH CONCRETE.		
ł		CONCRETE- BRUSHED FINISH.		
ł		(exposed aggregate finish or decorative		
Į		sawcuts optional extra)		
		STONES (PERMEABLE)		
ļ		FLAGSTONE STEPPING STONES		
ŀ		SERVICE AREA FOR BINS. LETTERBOX		
ŀ	⊠ LB			
ŀ	EXISTING HIGH POLICH SAWN			
ļ	XM EX	CLOSED BOARDE		
	1.8M RS	1.8M HIGH ROUGH SAWN CLOSED BOARDED TIMBER FENCE.		
ļ	1.8M OS 1.8M HIGH OPEN SLAT SCREEN.		SLAT SCREEN.	
	1.5M OS	1.5M HIGH OPEN S	SLAT FENCE.	
	1.5M RS	1.5M HIGH ROUGH SAWN CLOSED BOARDED TIMBER FENCE.		
ļ	1.2M OS 1.2M HIGH OPEN SLAT FENCE.		SLAT FENCE.	
Ī	1.2M F	1.2M HIGH ROUGH SAWN CLOSED BOARDED TIMBER FENCE.		
	O	SEWER PUMP MANHOLE WITH CONCRETE APRON. REFER SURVEYORS DOCUMENTATION FOR DETAILS.		
Ī		RETAINING WALL. REFER		
ı		SURVEYORS DOCUMENTATION FOR DETAILS.		
ł	LANDSCAPE SCHEDULE OF AREAS:		F AREAS:	
	NET AR	EA:	335 M²	
	PERME/ CONCR	ABLE AREA:	109.6 M ² (32.71 %) 33.6 M ²	
		ATIVE CONCRETE:		
	GARDE	N:	18.4 M²	
	LAWN: STONES	3:	66.5 M ² 24.7 M ²	
	FENCE 1.8M RS: - LIN. M			
		N 1.8M OS	- LIN. M	
1		SLAT 1.5M OS: SLAT 1.2M OS:	7.9 LIN. M - LIN. M	
1		LAR CROSSING:	26 M ²	
	FENCE 1.2M F: FENCE 1.5M RS:		- LIN. M 17.7 LIN. M	
	-FENCE LENGTH INCLUDES GATE. ALL GATES ARE BLACK POWDERCOATED 100X50 H5 GARDEN EDGING ALL RETAINING WALLS, BATTER BANKS, Mª AREAS, FENCING HEIGHTS AND LENGTHS ARE SUBJECT TO FINAL FINISHED GROUND LEVEL HEIGHT AND EARTHWORKS PLAN AND ARE SUBJECT TO CHANGE			
ı	DDINT IN COLOUR			

OPYRIGHT © HOUSE OF ORANGE DESIGN LT





EXTERIOR				
	Product	Colour/Finish		
Roof	Colorsteel LongRun	Ebony		
Fascia/Barge Boards	Colorsteel	Ebony		
Spouting	Colorsteel	Ebony		
Downpipes	Colorsteel	Ebony		
Soffits/Eaves	Painted	Wattyl Enclose Half FN#58171		
Cladding 1	Linea Weatherboard – painted	Wattyl Taylor Bight #73728		
Cladding 2	Cedar Horizontal Cladding – stained	Wattyl Forestwood Colour: Teak		
Concrete Letterbox	Painted	Wattyl Taylor Bight		
Garage Door	Dominator Milano Smooth	Colour: Ebony		
Garage Door Reveal	Painted	Wattyl Dolphin Grey GY-47-3-45		
Aluminium Joinery (with clear glass)	Powdercoated	Colour: Matt Black		
Front Door	Vertical Groove	Colour: Matt Black		
Front Door Handle	Residential Lever Hardware	Powdercoat finish matched to door		



