

Lot: 7 246 Wise Street Wainuiomata Stage 1





Wayne Barton Licensed Real Estate Salesperson wayne@redcoats.co.nz 021 744 116









Wayne Barton Licensed Real Estate Salesperson wayne@redcoats.co.nz 021 744 116





Lot: 7
Site Map

Site Area: 371m²







Wayne Barton Licensed Real Estate Salesperson wayne@redcoats.co.nz 021 744 116





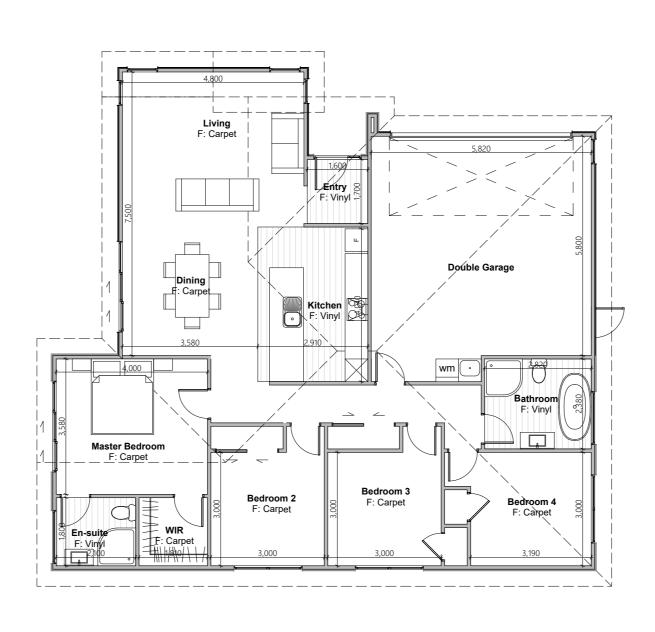
Lot: 7

Floor Plan

Floor Area: 162m²

Cladding 1: Horizontal Stria
Cladding 2: Linear Weatherboard

Roofing: Corrugate

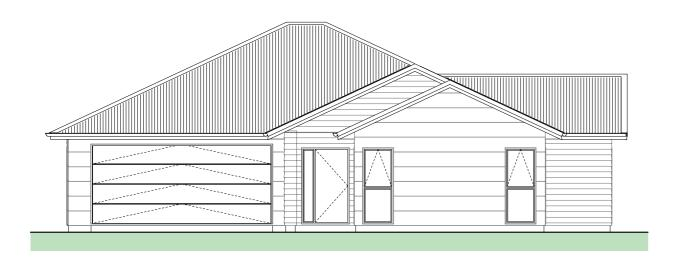


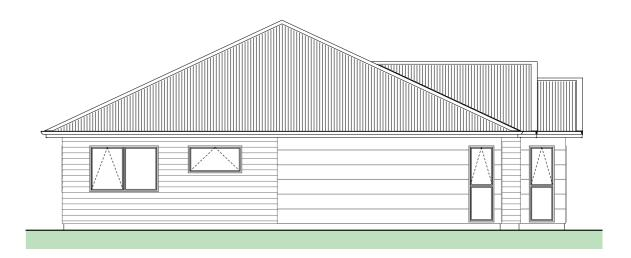


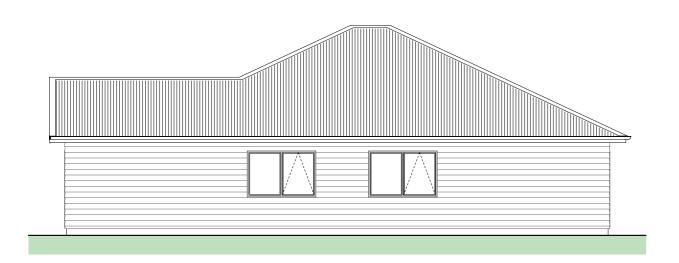














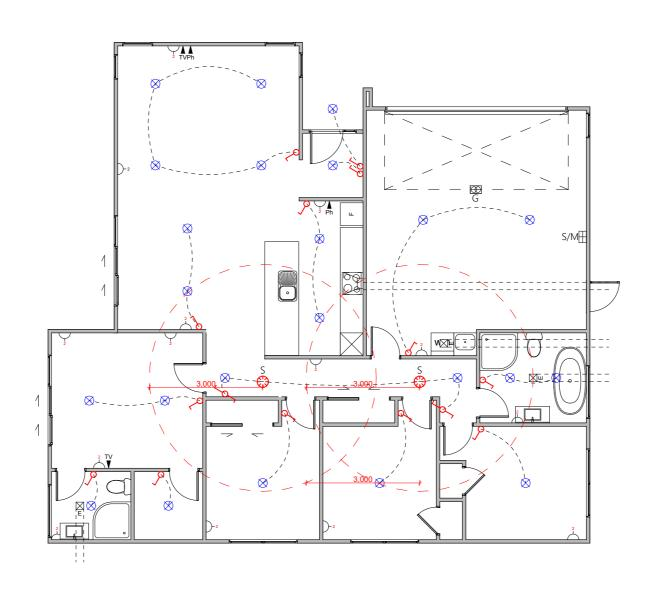




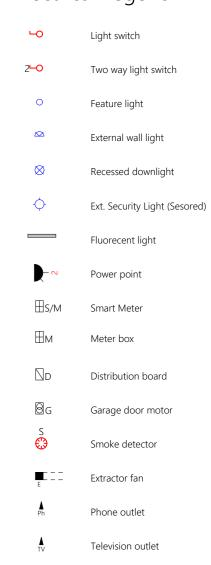








Electrical Legend











PLATFORM HIGHER THAN NEIGHBORING LOT.

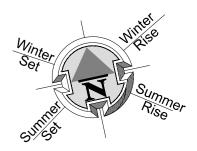
TYPE 1 PLANT SELECTION OPTIONS (OR SIMILAR):

KEY DESCRIPTION FRUIT TREEKOWHAI TITOKI HOHERIA RIBBONWOOD
PLANT ATTRIBUTES:
-FEATURE TREE
-FEAT

CONTRACTOR TO ENSURE PLANTS SELECTED FOR GARDENS WITHIN 2.5M OF DRIVEWAYS HAVE A MATURE SIZE OF 1M MAXIMUM.

Wayne Barton Licensed Real Estate Salesperson wayne@redcoats.co.nz 021 744 116

Lot: 7 Landscape Plan



LECEND			
LEGEND			
\ ,.	GRASS		
	BRUSHED FINISH	CONCRETE	
	CONCRETE- BRUS		
	(exposed aggregate fin		
	sawcuts optional extra)		
	STONES (PERMEA	BLE)	
	FLAGSTONE STEP	PING STONES	
	SERVICE AREA FOR BINS.		
⊠ LB	LETTERBOX		
WL	WASHING LINE		
XM EX	EXISTING HIGH RO CLOSED BOARDEI		
1.8M RS	1.8M HIGH ROUGH SAWN CLOSED BOARDED TIMBER FENCE.		
1.8M OS	1.8M HIGH OPEN S	SLAT SCREEN.	
1.5M OS	1.5M HIGH OPEN S	SLAT FENCE.	
1.5M RS	1.5M HIGH ROUGH BOARDED TIMBER		
1.2M OS	1.2M HIGH OPEN S		
1.2M F	1.2M HIGH ROUGH BOARDED TIMBER		
	SEWER PUMP MAI		
	CONCRETE APRON. REFER		
		UMENTATION FOR	
	DETAILS.	DEEED	
	RETAINING WALL.	UMENTATION FOR	
	DETAILS.		
LANDSCAPE SCHEDULE OF AREAS:			
NET AR		335 M ²	
CONCR	ABLE AREA: FTF:	109.6 M ² (32.71 %) 33.6 M ²	
	ATIVE CONCRETE:		
GARDE		18.4 M ²	
LAWN:	_	66.5 M ²	
STONES	3:	24.7 M ²	
	1.8M RS:	- LIN. M	
	N 1.8M OS	- LIN. M	
	SLAT 1.5M OS: SLAT 1.2M OS:	7.9 LIN. M	
	SLAT 1.2M OS: ILAR CROSSING:	- LIN. M 26 M ²	
FENCE		- LIN. M	
FENCE	1.5M RS:	17.7 LIN. M	
-FENCE LENGTH INCLUDES GATE. ALL GATES ARE BLACK POWDERCOATED. - 100X50 H5 GARDEN EDGING. - ALL RETAINING WALLS, BATTER BANKS, Mª AREAS,			
FENCING HEIGHTS AND LENGTHS ARE SUBJECT TO FINAL FINISHED GROUND LEVEL HEIGHT AND EARTHWORKS PLAN AND ARE SUBJECT TO CHANGE.			
2731311100	The state of the s		







EXTERIOR		
	Product	Colour/Finish
Roof	Colorsteel Corrugated	Grey Friars
Fascia/Barge Boards	Colorsteel	Grey Friars
Spouting	Colorsteel	Grey Friars
Downpipes	Colorsteel	Grey Friars
Soffits/Eaves	Painted	Wattyl Enclose Half FN#58171
Cladding 1	Linea Weatherboard – painted	Wattyl Wet Cement #58235
Cladding 2	Stria Horizontal Cladding – painted	Wattyl Winter Dreaming #62733
Concrete Letterbox	Painted	Wattyl Winter Dreaming
Garage Door	Dominator Valero Smooth	Colour: Grey Friars
Garage Door Reveal	Painted	Wattyl Wet Cement
Aluminium Joinery (with clear glass)	Powdercoated	Colour: Appliance White
Front Door	Horizontal Groove	Colour: Appliance White
Front Door Handle	Residential Lever Hardware	Powdercoat finish matched to door



