

Lot: 41 246 Wise Street Wainuiomata Stage 1

















Lot: 41 Site Map

Site Area: 382m²

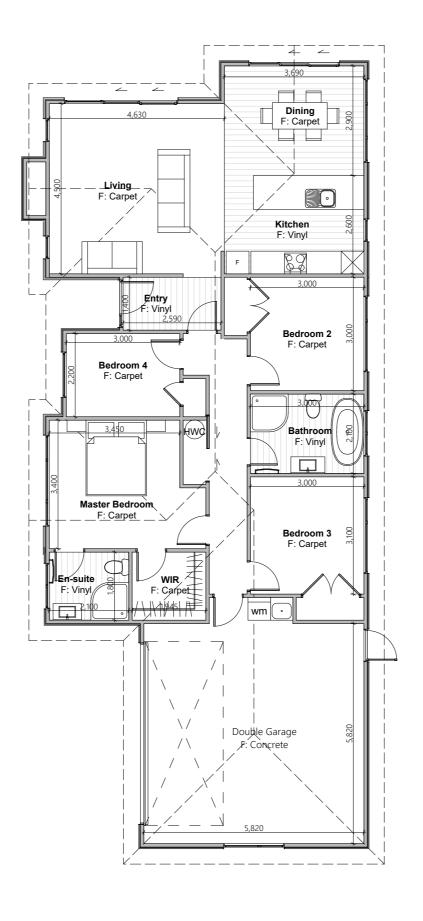












Wayne Barton Licensed Real Estate Salesperson wayne@redcoats.co.nz 021 744 116





Lot: 41

Floor Plan

Floor Area:

Cladding 1:

Cladding 2:

Roofing:

153m²

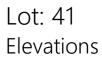
Rockote

Corrugate

Linear Weatherboard



Better

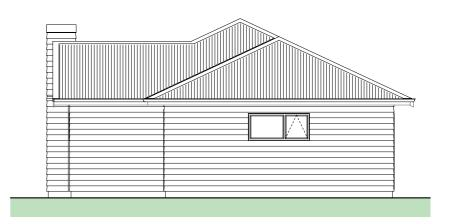


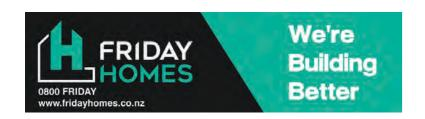
















Lot: 41 Electrical Plan

Electrical Legend

Light switch

Feature light

External wall light

Recessed downlight

Fluorecent light

Power point

Smart Meter

Meter box

Distribution board

Garage door motor

Smoke detector

Extractor fan

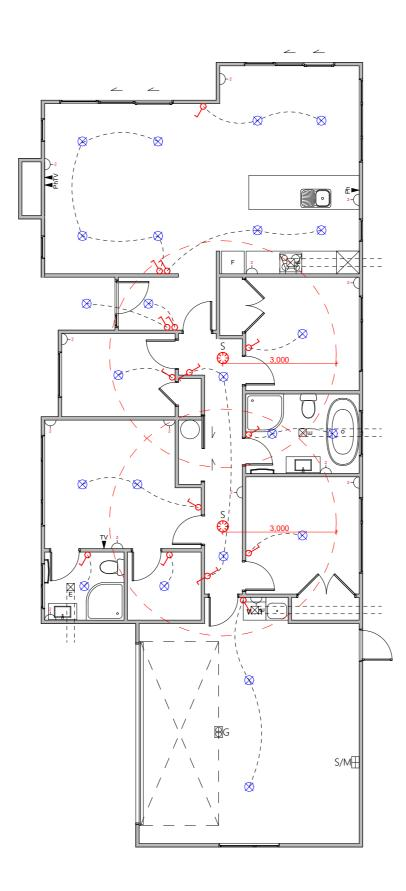
Phone outlet

⊞м

 \square_{D}

8 G Ext. Security Light (Sesored)

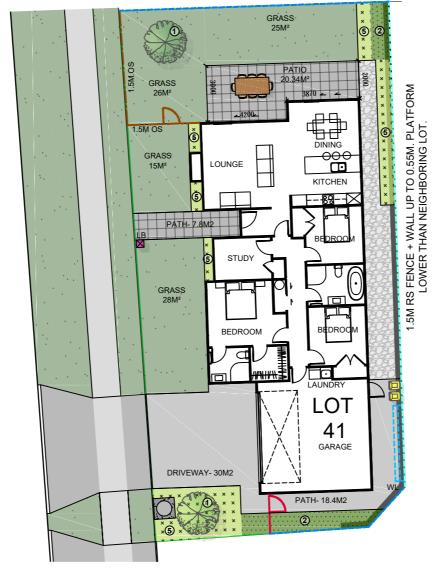
Two way light switch











LOT 1 DP 539810 EXISTING DWELLING No.248

LOT 1 DP 539810 EXISTING DWELLING No.248

TYPE 1 PLANT SELECTION OPTIONS (OR SIMILAR):

KEY DESCRIPTION FRUIT TREEKOWHAI TITOKI HOHERIA RIBBONWOOD

PLANT ATTRIBUTES:
- FEATURE
TREE

TREE

TYPE 2 PLANT SELECTION OPTIONS (OR SIMILAR):

KEY DESCRIPTION COROKIA GRISELINIA PITTOSPORUI

PLANT ATTRIBUTES:
- EVERGREEN

(2) - HEDGING
SELECTION

TYPE 5 PLANT SELECTION OPTIONS (OR SIMILAR):

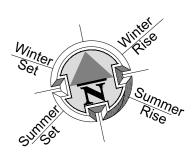
KEY	DESCRIPTION	BLECHNUM NOVAE		LESSONIANA		NERVOSA	HEBE	PIMELEA PROSTRATA	XERONEMA CALLISTEMON
× × × × :	DI ANT			WIND GRASS	RENGA RENGA	WESTLAND	VIMAN STORY		
	ATTRIBUTES:				E THE STATE OF		German .		
	- EVERGREEN	The same of the sa			1986年1987		de STOR		VI STORY
× × × × :	- NATIVES				Electric States			244	
	- 1M MAX	100 miles	ON COLUMN TO A			1			
. x x x x	HEIGHT		No. of Control of Control	A TOWN THE	Con 1 2 2 1 1 1 1 1 1 1 1 1 1 1 1 1 1 1 1	11/T 16 W	STORY TO BE STORY	NEW YORK THE SE	Nat Village

CONTRACTOR TO ENSURE PLANTS SELECTED FOR GARDENS WITHIN 2.5M OF DRIVEWAYS HAVE A MATURE SIZE OF 1M MAXIMUM.



Wayne Barton Licensed Real Estate Salesperson wayne@redcoats.co.nz 021 744 116

Lot: 41 Landscape Plan



LEGEND	1					
) h.	GRASS					
	BRUSHED FINISH	CONC	RETE.			
	CONCRETE- BRUSHED FINISH.					
	(exposed aggregate fin sawcuts optional extra)	ish or c	lecorative			
9999	STONES (PERMEA	BLE)				
	FLAGSTONE STEP	PING	STONES			
	SERVICE AREA FO	R BIN	IS.			
⊠ LB	LETTERBOX					
WL	WASHING LINE					
XM EX	EXISTING HIGH RO CLOSED BOARDEI					
1.8M RS	1.8M HIGH ROUGH SAWN CLOSED BOARDED TIMBER FENCE.					
1.8M OS	1.8M HIGH OPEN S	LAT S	SCREEN.			
1.5M OS	1.5M HIGH OPEN S	LAT F	ENCE.			
1.5M RS	1.5M HIGH ROUGH BOARDED TIMBER					
1.2M OS	1.2M HIGH OPEN S	LAT F	ENCE.			
1.2M F	1.2M HIGH ROUGH BOARDED TIMBER					
O	SEWER PUMP MANHOLE WITH CONCRETE APRON. REFER SURVEYORS DOCUMENTATION FOR DETAILS.					
	RETAINING WALL.					
	SURVEYORS DOC DETAILS.	UMEN	ITATION FOR			
LANDSO	CAPE SCHEDULE O	F ARE	AS:			
NET AR	EA:	335	M²			
PERME/ CONCR	ABLE AREA:	109.6 33.6	M ² (32.71 %)			
	ATIVE CONCRETE:					
GARDE		18.4	M²			
LAWN:	S.	66.5				
STONES	5 :	24.7	IVI			
FENCE	1.8M RS:	-	LIN. M			
	N 1.8M OS	-	LIN. M			
	SLAT 1.5M OS: SLAT 1.2M OS:	7.9	LIN. M			
	LAR CROSSING:	26	LIN. M M²			
FENCE		-	LIN. M			
	1.5M RS:	17.7	LIN. M			
BLACK PO - 100X50 - ALL RET FENCING FINAL FIN EARTHW	ENGTH INCLUDES GAT DWDERCOATED. H5 GARDEN EDGING. TAINING WALLS, BATTE HEIGHTS AND LENGTI IISHED GROUND LEVE ORKS PLAN AND ARE S	R BAN HS ARE L HEIG	IKS, M² AREAS, E SUBJECT TO HT AND			
PRINT II	1:200 @ A3					
SUALE	1.200 W AS					

COPYRIGHT © HOUSE OF ORANGE DESIGN LTD

REV: 1 DATE: 23/06/21 ISSUE: MARKETING





EXTERIOR						
	Product	Colour/Finish				
Roof	Colorsteel Corrugated	Ironsand				
Fascia/Barge Boards	Colorsteel	Ironsand				
Spouting	Colorsteel	Ironsand				
Downpipes	Colorsteel	Ironsand				
Soffits/Eaves	Painted	Wattyl Enclose Half FN#58171				
Cladding 1	Linea Weatherboard – painted	Wattyl Kasbah Double #59001				
Cladding 2	Rockcote Plaster – painted	Wattyl Touch Stone Quarter YG-23-5-69 (Resene Thorndon Cream Y87-016-090)				
Concrete Letterbox	Painted	Wattyl Kasbah Double				
Garage Door	Dominator Milano Smooth	Colour: Ironsand				
Garage Door Reveal	Painted	Wattyl Touch Stone Quarter				
Aluminium Joinery (with clear glass)	Powdercoated	Colour: Ironsand				
Front Door	Vertical Groove	Colour: APL Dark Cedar or Timbertek Dark Rustic				
Front Door Handle	Residential Lever Hardware	Powdercoat finish colour: Ironsand				



