

Lot: 1 246 Wise Street Wainuiomata Stage 1





Wayne Barton Licensed Real Estate Salesperson wayne@redcoats.co.nz 021 744 116









Wayne Barton Licensed Real Estate Salesperson wayne@redcoats.co.nz 021 744 116

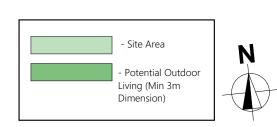




Lot: 1 Site Map

Site Area: 335m²







Wayne Barton Licensed Real Estate Salesperson wayne@redcoats.co.nz 021 744 116





Lot: 1

Floor Plan

Floor Area: 162m²

Cladding 1: Horizontal Stria
Cladding 2: Linear Weatherboard

Roofing: Corrugate

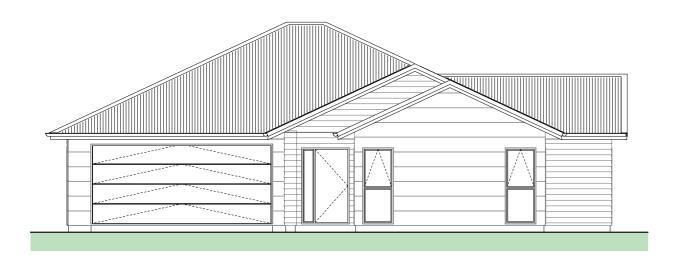


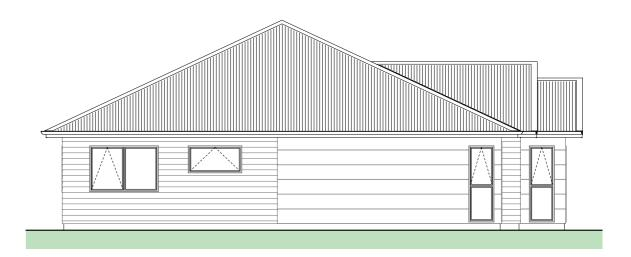


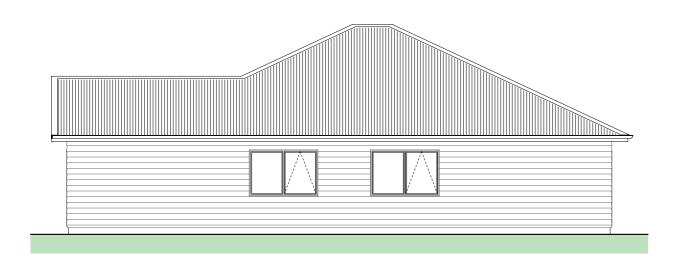












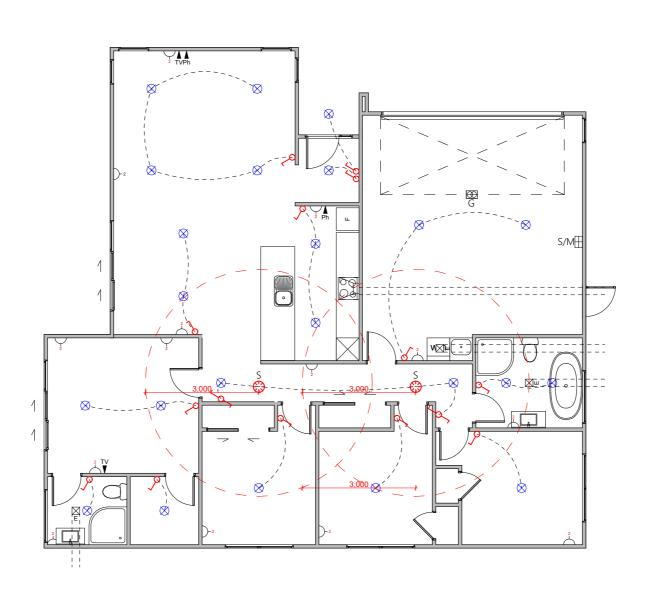




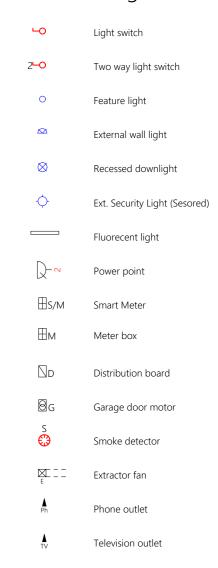




Lot: 1 Electrical Plan



Electrical Legend

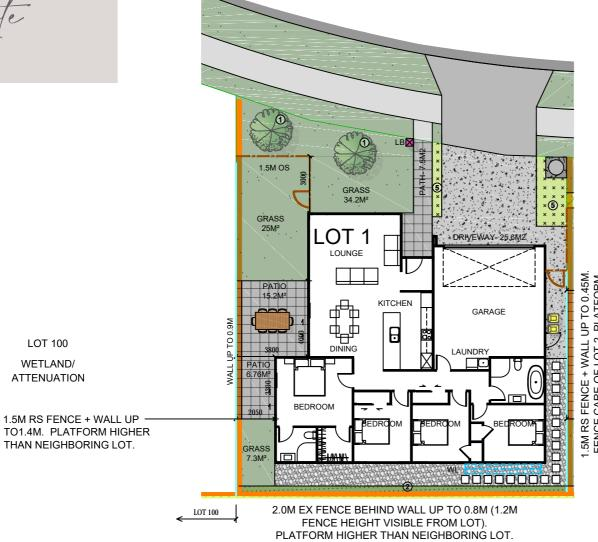




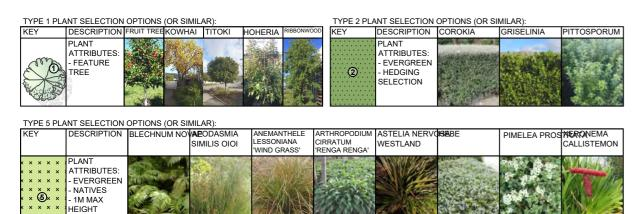








LOT 2



CONTRACTOR TO ENSURE PLANTS SELECTED FOR GARDENS WITHIN 2.5M OF DRIVEWAYS HAVE A MATURE SIZE OF 1M MAXIMUM.

LOT 100

WETLAND/ ATTENUATION

1.5M RS FENCE + WALL UP

THAN NEIGHBORING LOT.



Wayne Barton Licensed Real Estate Salesperson wayne@redcoats.co.nz 021 744 116

Lot: 1 Landscape Plan



<u>LEGEND</u>			
/	GRASS		
	BRUSHED FINISH CONCRETE.		
	CONCRETE- BRUSHED FINISH.		
	(exposed aggregate finish or decorative		
	sawcuts optional extra)		
	STONES (PERMEABLE)		
	FLAGSTONE STEPPING STONES		
	SERVICE AREA FOR BINS.		
■ LB	LETTERBOX		
WL	WASHING LINE		
XM EX	EXISTING HIGH RO CLOSED BOARDE		
1.8M RS	1.8M HIGH ROUGH BOARDED TIMBER		
1.8M OS	1.8M HIGH OPEN S	LAT SCREEN.	
1.5M OS	1.5M HIGH OPEN S	SLAT FENCE.	
1.5M RS	1.5M HIGH ROUGH BOARDED TIMBER		
1.2M OS	1.2M HIGH OPEN S	LAT FENCE.	
1.2M F	1.2M HIGH ROUGH BOARDED TIMBER		
0	SEWER PUMP MAI CONCRETE APRO SURVEYORS DOC DETAILS.		
	RETAINING WALL.	REFER	
		UMENTATION FOR	
LANDOC	DETAILS.	E ADEAO.	
NET AR	CAPE SCHEDULE O	335 M ²	
PERMEABLE AREA:		109.6 M² (32.71 %)	
		33.6 M ²	
DECORATIVE CONCRETE:		29.5 M ² 18.4 M ²	
GARDEN: LAWN:		66.5 M ²	
STONES	3:	24.7 M ²	
FENCE	1.8M RS:	- LIN. M	
SCREEN 1.8M OS		- LIN. M	
FENCE SLAT 1.5M OS:		7.9 LIN. M	
FENCE SLAT 1.2M OS: VEHICULAR CROSSING:		- LIN. M 26 M ²	
FENCE 1.2M F:		- LIN. M	
	1.5M RS:	17.7 LIN. M	
-FENCE LENGTH INCLUDES GATE. ALL GATES ARE BLACK POWDERCOATED. - 100X50 H5 GARDEN EDGING. - ALL RETAINING WALLS, BATTER BANKS, M² AREAS, FENCING HEIGHTS AND LENGTHS ARE SUBJECT TO			

FINAL FINISHED GROUND LEVEL HEIGHT AND EARTHWORKS PLAN AND ARE SUBJECT TO CHANGE



PRINT IN SCALE 1:200 @ A3



EXTERIOR			
	Product	Colour/Finish	
Roof	Colorsteel Corrugated	Windsor Grey	
Fascia/Barge Boards	Colorsteel	Windsor Grey	
Spouting	Colorsteel	Windsor Grey	
Downpipes	Colorsteel	Windsor Grey	
Soffits/Eaves	Painted	Wattyl Enclose Half FN#58171	
Cladding 1	Linea weatherboard - painted	Wattyl Dolphin Grey Half #58167	
Cladding 2	Stria Horizontal cladding – painted	Wattyl Sea Mineral #62684	
Concrete Letterbox	Painted	Wattyl Sea Mineral	
Garage Door	Dominator Milano smooth	Colour: Windsor Grey	
Garage Door Reveal	Painted	Wattyl Dolphin Grey Half	
Aluminium Joinery (with clear glass)	Powdercoated	Colour: Matt Charcoal	
Front Door	Vertical Groove	Colour: Matt Charcoal	
Front Door Handle	Residential Lever Hardware	Powdercoat finish matched to door	



