Te Ara Estate. WAINUIOMATA

Stage



Exterior Render



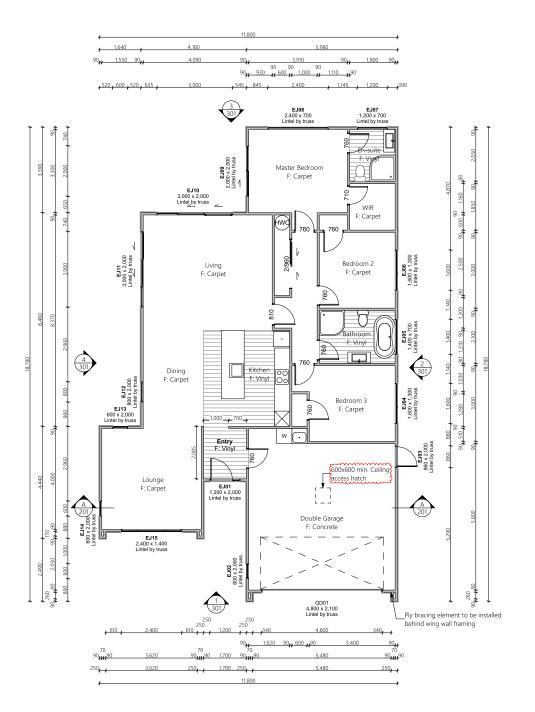
Interior Render

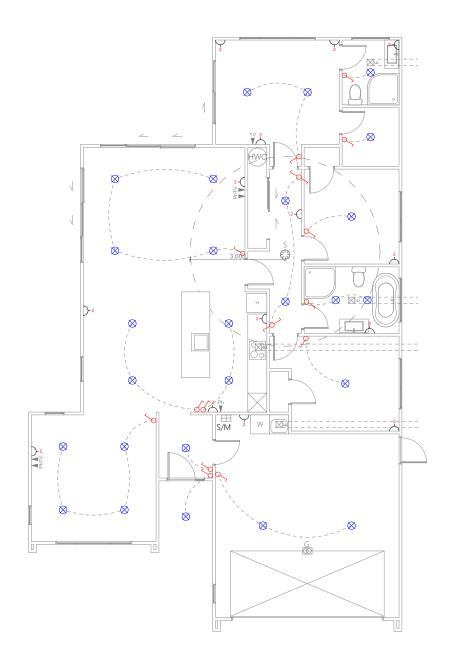




TE ARA ESTATE—STAGE 2



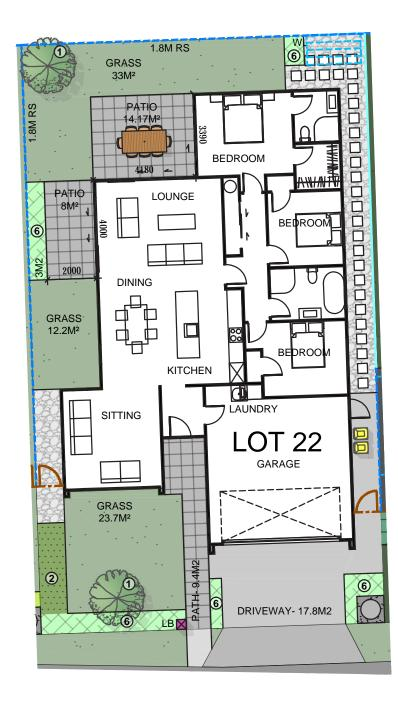






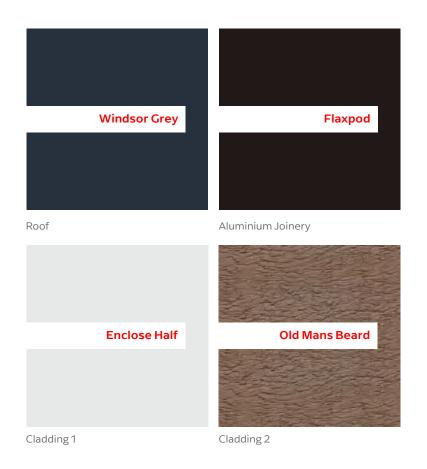
7 • DETAILED PLANS DOCUMENT

Electrical Plan



Landscape Plan

	Product	Colour/Finish
EXTERIOR		
Roof	Colorsteel Longrun	Windsor Grey
Fascia/Barge Boards	Colorsteel	Windsor Grey
Spouting	Colorsteel	Windsor Grey
Downpipes	Colorsteel	Windsor Grey
Soffits/Eaves	Painted	Wattyl Enclose Half
Cladding 1	Stria (vertical) cladding, painted	Wattyl Enclose Half
Cladding 2	Cedar (horizontal) cladding, stained	Wattyl Forestwood in Old Mans Beard
Concrete Letterbox	Painted	Wattyl Enclose Half
Garage Door	Dominator Valero Smooth	Windsor Grey
Garage Door Reveal	Painted	Wattyl Skink Quarter
Aluminium Joinery (with clear glass)	Powdercoated	Matt Flaxpod
Front Door	Horizontal Groove	Matt Flaxpod
Front Door Handle	Residential Lever Hardware	Powdercoat finish matched to door
(Residential Hardware to all aluminium	joinery is colour matched to joinery)	·



All colour swatches are indicative only