

Floor Area = 127m²

Cladding 1 = Linea Weatherboards on cavity

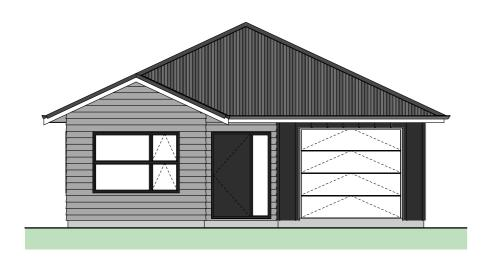
Cladding 2 = Axon on cavity

Roofing = Corrugated Colorsteel











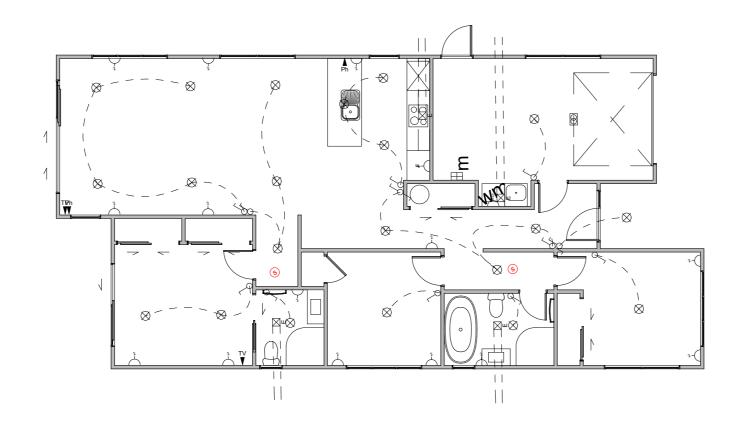












Electrical Legend Light switch

Two way light switch

Feature light

External wall light

Recessed downlight

Distribution board

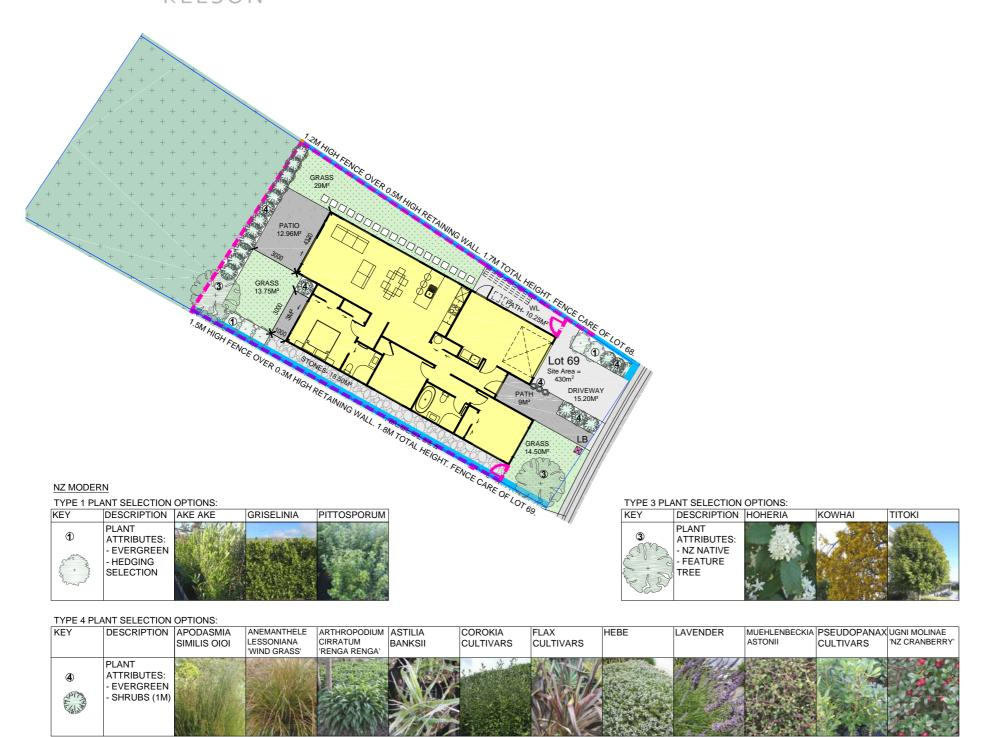
Smoke detector

Phone outlet

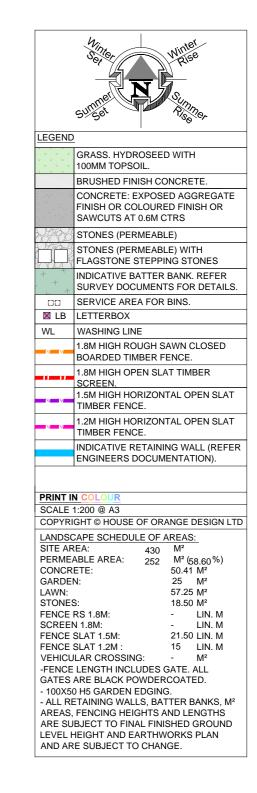
Television outlet



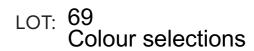
MANAPOURI GROVE • KELSON •



LOT: 69 landscape Plan









Placement	Colour	Sample/notes
Roof	Flaxpod	Corrugated Colorsteel
Fascia	Tui Tuft	
Gutters	Flaxpod	
Downpipes	Flaxpod	
Soffits	Wattyl Enclose 1/4	
Joinery	Appliance White	
Cladding 1 – Linea Weatherboard	Wattyl Winter Dreaming	
Cladding 2 - Axon	Wattyl Tasman Blue	
Schist	N/A	
Box corners	N/A	
Window surrounds	N/A	
Garage door - colour Profile	Flaxpod	Futura Woodgrain
Garage revels	Wattyl Enclose 1/4	
Front door – colour Profile	Flaxpod	LAT100
Notes		

