

Floor Area = 146m<sup>2</sup>

Cladding 1 = Linea Weatherboards on cavity

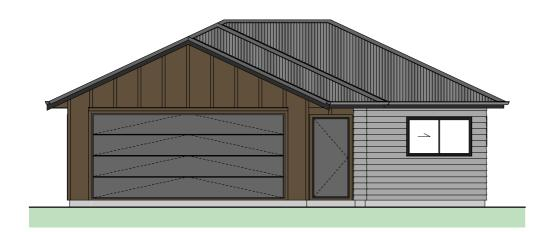
Cladding 2 = Board and Batten on cavity

Roofing = Corrugated Colorsteel











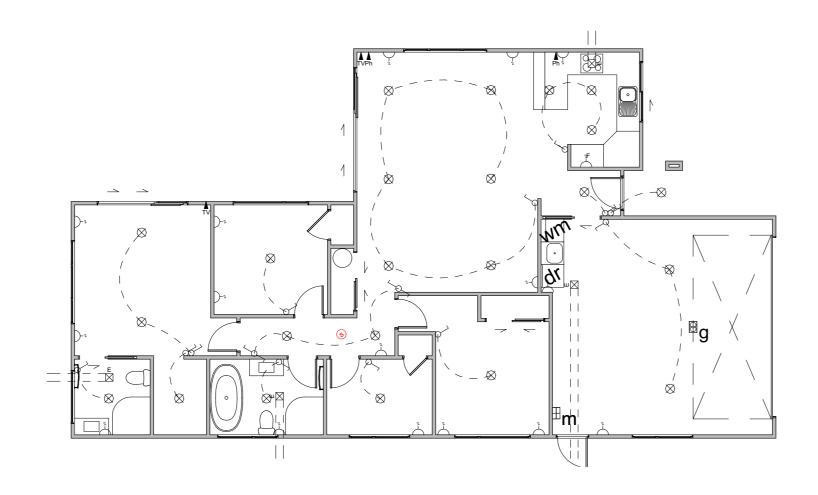












## Electrical Legend Light switch

Two way light switch

Feature light

External wall light

Recessed downlight

Distribution board

Smoke detector

Phone outlet

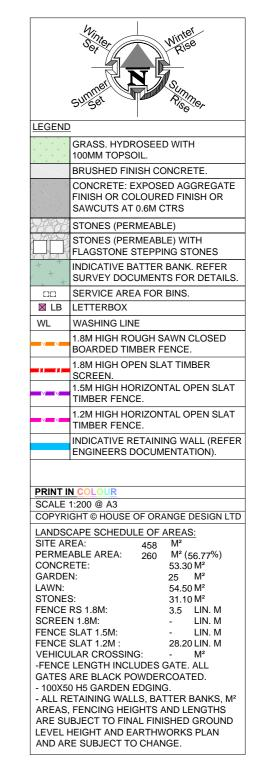
Television outlet



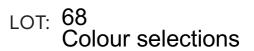
## MANAPOURIIGROVE • KELSON •



## LOT: 68 Landscape Plan









Placement	Colour	Sample/notes
Roof	Ironsand	Corrugated Colorsteel
Fascia	Ironsand	
Gutters	Ironsand	
Downpipes	Ironsand	
Soffits	Wattyl Enclose 1/4	
Joinery	Ironsand	
Cladding 1 Linea Weatherboard	Wattyl Slightly	
Cladding 2 – Board and Batten	Wattyl Urban Tribe	
Schist	N/A	
Box corners	N/A	
Window surrounds	N/A	
Garage door - colour Profile	Ironsand	Futura Smooth
Garage revels	Wattyl Urban Tribe	
Front door – colour Profile	Ironsand	LAT00
Notes		

