

LOT: 81 Waipounamu









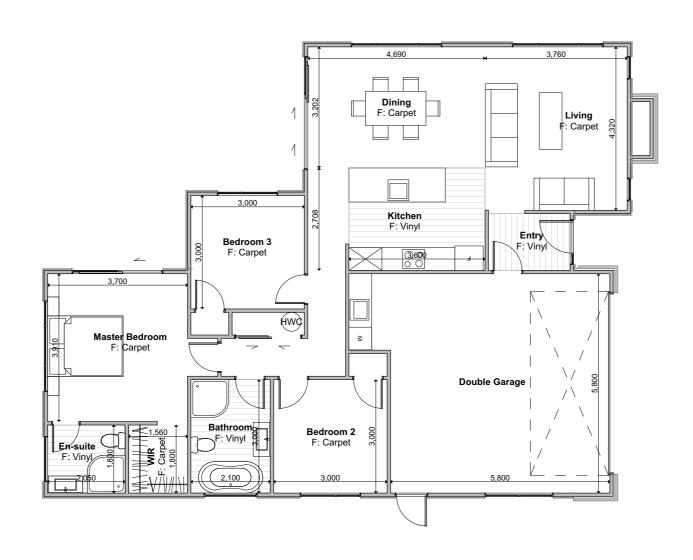








LOT: 81 Floor Plan



Floor Area = 147m<sup>2</sup>

Cladding 1 = Linea Weatherboards on cavity

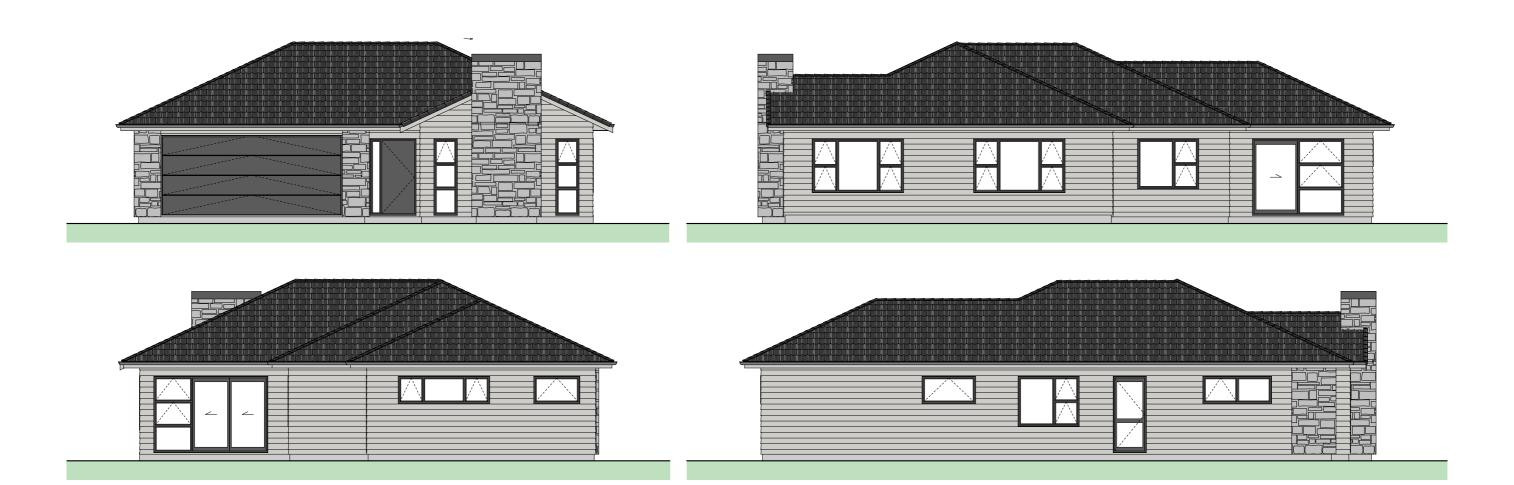
Cladding 2 = Schist on cavity

Roofing = Pressed Metal Tile





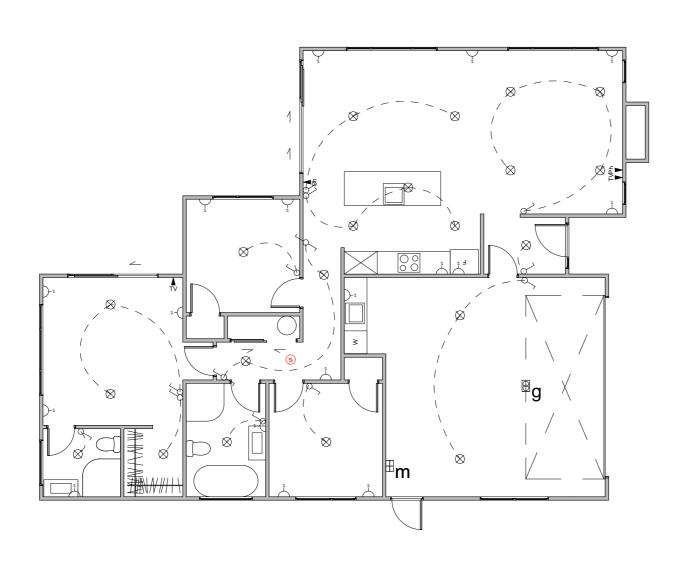








LOT: 81
Electrical Plan



# **Electrical Legend**

- Two way light switch
- Feature light
- External wall light
- Recessed downlight
- Fluorecent light
- Power point
- ⊞m Meter box
- □
  d Distribution board
- <sup>™</sup>g Garage door mo
- Smoke detector
- A Phone outlet
- \* Television outlet





TYPE 4 PLANT SELECTION OPTIONS:

ATTRIBUTES:

- EVERGREEN

- SHRUBS (1M

PLANT

DESCRIPTION APODASMIA

SIMILIS OIOI

# Tam High Fence Over 0 am High Retaining Wall Tam High Fence Over 0 am High Retaining Wall Tam High Fence Over 0 am High Retaining Wall Tam High Fence Over 0 am High Retaining Wall The state of the

LESSONIANA

ANEMANTHELE ARTHROPODIUM ASTILIA

CIRRATUM

FLAX

CULTIVARS

CULTIVARS

### NZ MODERN

### TYPE 1 PLANT SELECTION OPTIONS:

KEY	DESCRIPTION	AKE AKE	GRISELINIA	PITTOSPORUM
1	PLANT ATTRIBUTES:		der og elege	
Last or respond	- EVERGREEN - HEDGING SELECTION			

### TYPE 3 PLANT SELECTION OPTIONS:

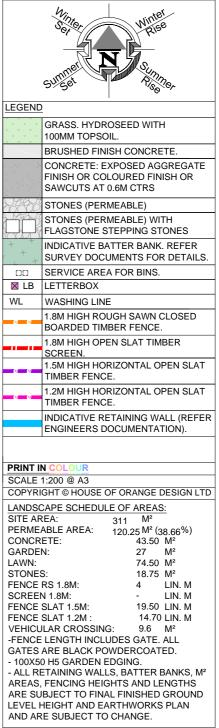
KEY	DESCRIPTION	HOHERIA	KOWHAI	TITOKI
3	PLANT ATTRIBUTES: - NZ NATIVE - FEATURE TREE	*		

MUEHLENBECKIA PSEUDOPANAX UGNI MOLINAE

CULTIVARS

	PE CC GA LA ST FE SC FE
	VE
X UGNI MOLINAE	-F
'NZ CRANBERRY'	Ġ,
	- 1
	- 4
	AF
	AF
	LE
	1A

## LOT: 81 Landscape Plan









Placement	Colour	Sample/notes
Roof	Tempest	Pressed Metal Tile
		Shake profile
Fascia	Ebony	
Gutters	Ebony	
Downpipes	Ebony	
Soffits	Wattyl Night Sky	
Joinery	Matt Black	
Cladding 1 – Line Weatherboard	Wattyl Bushland	
Cladding 2 - Schist – Schist on cavity	Mountain Shale - Grey Rust	Classic Stone
Box corners	N/A	
Window surrounds	N/A	
Garage door - colour Profile	Ebony	Milano Woodgrain

