



Chris Harris Licensed Real Estate Salesperson 022 587 9179



LOT: 45 Ohau 2







Chris Harris Licensed Real Estate Salesperson 022 587 9179

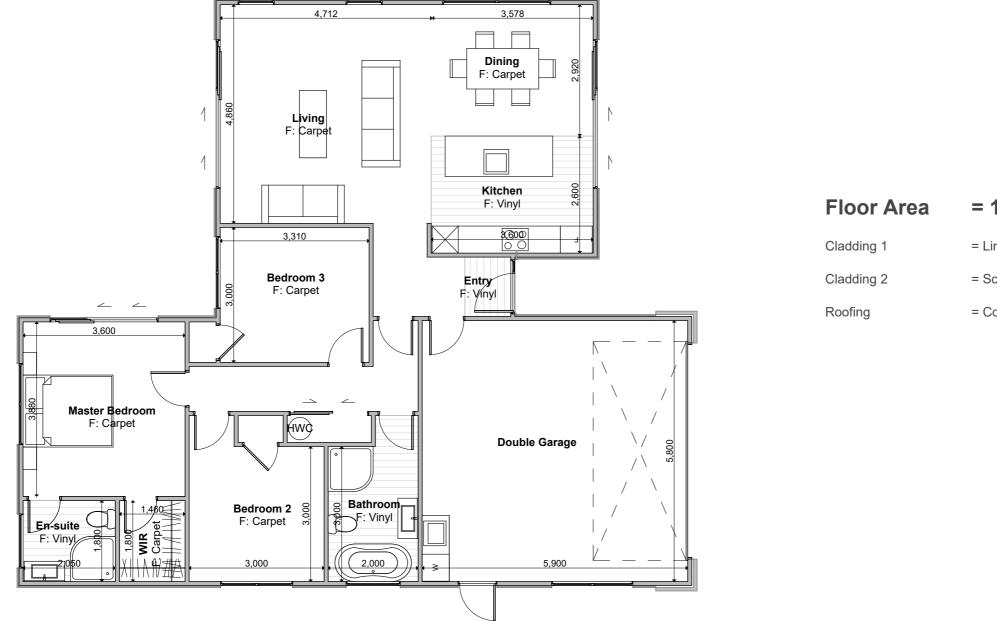


LOT: 45 Site Plan









LOT: 45 Floor Plan

= 147m²

= Linea Weatherboards on cavity

= Schist on cavity

= Corrugated Colorsteel



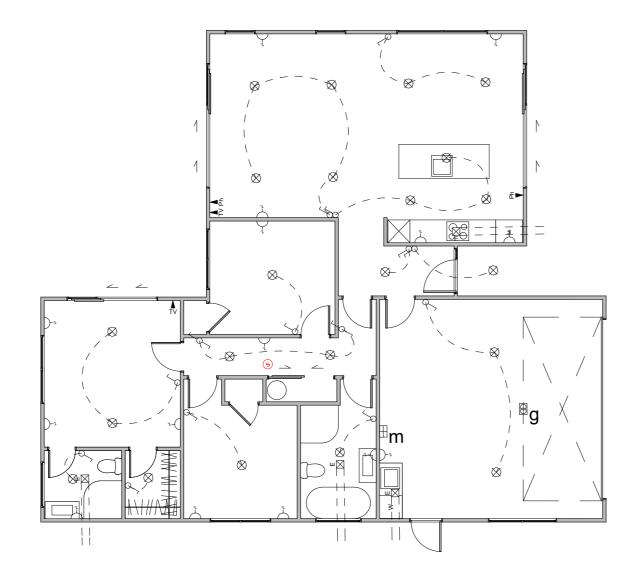




LOT: 45 Elevations





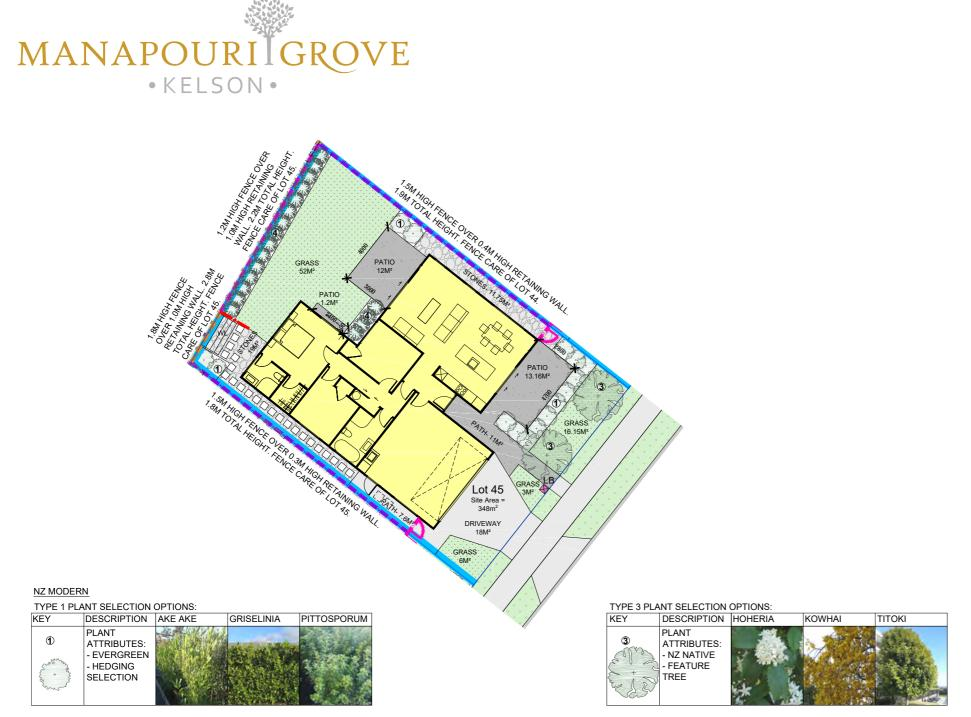




LOT: 45 Electrical Plan

Electrical Legend

Light switch \sim ŚQ Two way light switch Feature light External wall light Recessed downlight Fluorecent light Power point Meter box ⊞m Distribution board Ь Garage door motor Ba Smoke detector Extractor fan Phone outlet Television outlet



TYPE 4 PLANT SELECTION OPTIONS:

KEY	DESCRIPTION	ANEMANTHELE LESSONIANA 'WIND GRASS'	ARTHROPODIUM CIRRATUM 'RENGA RENGA'	COROKIA CULTIVARS	FLAX CULTIVARS	HEBE	LAVENDER	 PSEUDOPANAX CULTIVARS	UGNI MOLINAE 'NZ CRANBERRY'
	PLANT ATTRIBUTES: - EVERGREEN - SHRUBS (1M)								

Chris Harris Licensed Real Estate Salesperson 022 587 9179



LOT: 45

Landscape Plan

	Surmer No.							
LEGEND								
* * * *	GRASS. HYDROSEED WITH 100MM TOPSOIL.							
	BRUSHED FINISH CONCRETE.							
	CONCRETE: EXPOSED AGGREGATE FINISH OR COLOURED FINISH OR SAWCUTS AT 0.6M CTRS							
2000	STONES (PERMEABLE)							
	STONES (PERMEABLE) WITH FLAGSTONE STEPPING STONES							
+ + +	INDICATIVE BATTER BANK. REFER SURVEY DOCUMENTS FOR DETAILS.							
[]]	SERVICE AREA FOR BINS.							
⊠ LB	LETTERBOX							
WL	WASHING LINE							
	1.8M HIGH ROUGH SAWN CLOSED BOARDED TIMBER FENCE.							
	1.8M HIGH OPEN SLAT TIMBER SCREEN.							
	1.5M HIGH HORIZONTAL OPEN SLAT TIMBER FENCE.							
	1.2M HIGH HORIZONTAL OPEN SLAT TIMBER FENCE.							
	INDICATIVE RETAINING WALL (REFER ENGINEERS DOCUMENTATION).							
PRINT IN COLOUR SCALE 1:200 @ A3 COPYRIGHT © HOUSE OF ORANGE DESIGN LTD								
LANDSO	CAPE SCHEDULE OF AREAS: REA: 348 M ²							
OTE ARCA: 348 M PERMEABLE AREA: 137.40 M² (39.48%) CONCRETE: 64.16 M² GARDEN: 29.50 M² LAWN: 77.15 M²								
STONES: 30.75 M² FENCE RS 1.8M: 3.5 LIN. M								
SCREEN 1.8M: 2 LIN. M FENCE SLAT 1.5M: 17 LIN. M FENCE SLAT 1.2M : 14.20 LIN. M								
VEHICULAR CROSSING: 9.6 M ² -FENCE LENGTH INCLUDES GATE. ALL GATES ARE BLACK POWDERCOATED.								
- 100X50 H5 GARDEN EDGING. - ALL RETAINING WALLS, BATTER BANKS, M ² AREAS, FENCING HEIGHTS AND LENGTHS								
LEVEL	ARE SUBJECT TO FINAL FINISHED GROUND LEVEL HEIGHT AND EARTHWORKS PLAN AND ARE SUBJECT TO CHANGE.							