

Floor Area = 127m²

Cladding 1 = Linea Weatherboards on cavity

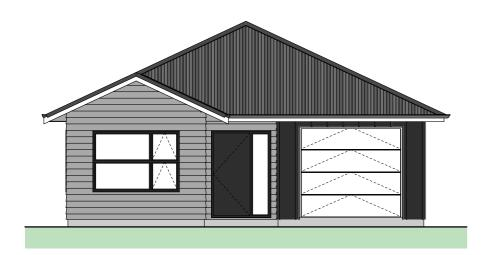
Cladding 2 = Axon on cavity

Roofing = Corrugated Colorsteel



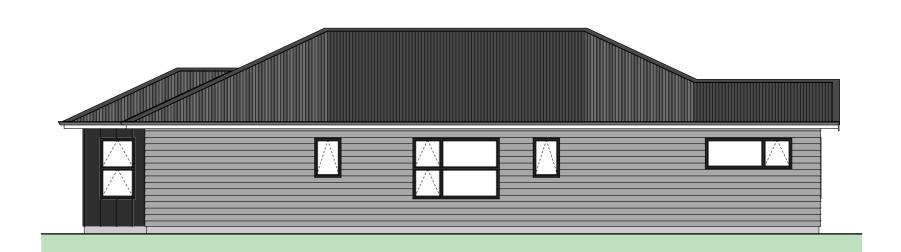










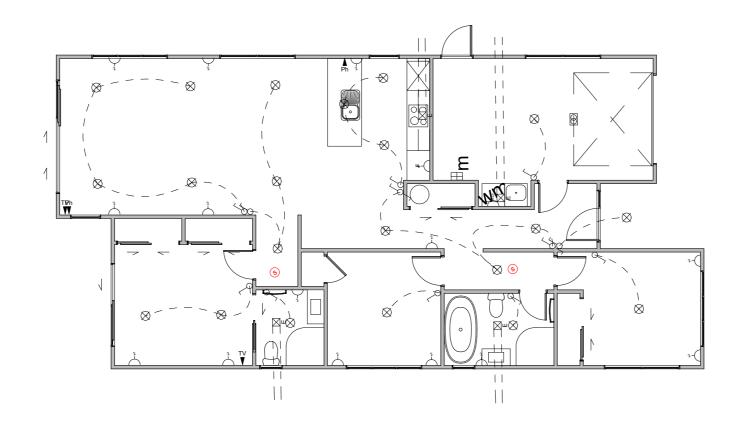












Electrical Legend

- Two way light switch
- Feature light
- External wall light
- $^{\otimes}$ Recessed downlight
- Fluorecent ligh
- Power poi
- ⊞m Meter box
- $^{\mathbb{D}}$ d Distribution board
- Smoke detector
- Extractor fan
- A Phone outlet
- * Television outlet



MANAPOURI GROVE • KELSON•

SUBTROPICAL

TYPE 1 PLANT SELECTION OPTIONS:

ATTRIBUTES:

- HEDGING

SELECTION

TYPE 3 PLANT SELECTION OPTIONS:

PLANT ATTRIBUTES: - NZ NATIVE

TREE

PLANT

- FEATURE

TYPE 6 PLANT SELECTION OPTIONS:

ATTRIBUTES:

SHRUBS

COROKIA

CULTIVARS

- EVERGREEN

EVERGREEN

DESCRIPTION AKE AKE

DESCRIPTION HOHERIA

|DESCRIPTION | APODASMIA

SIMILIS OIOI

FLAX

CULTIVARS

GRISELINIA

KOWHAI

LESSONIANA

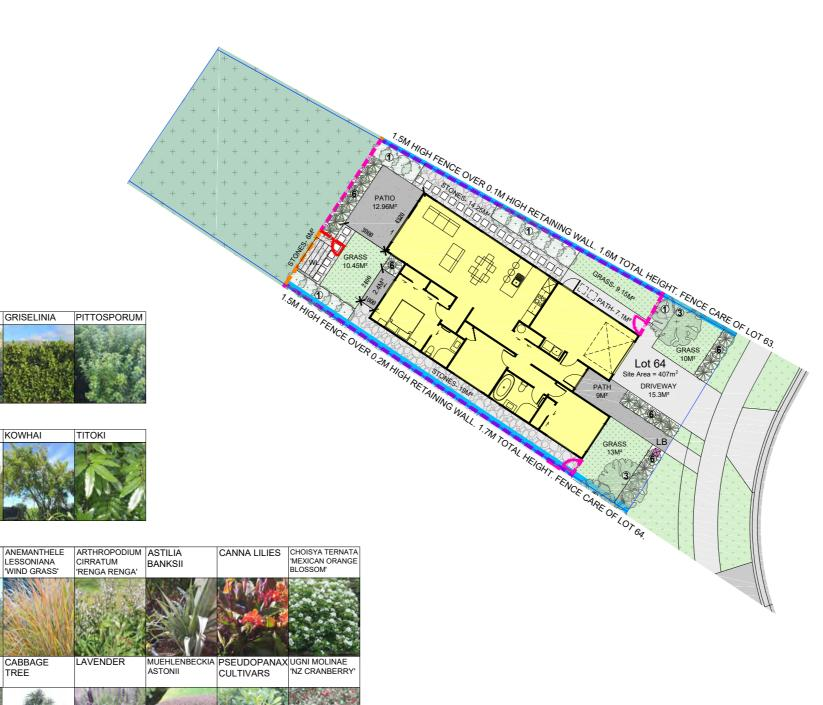
CABBAGE

'WIND GRASS'

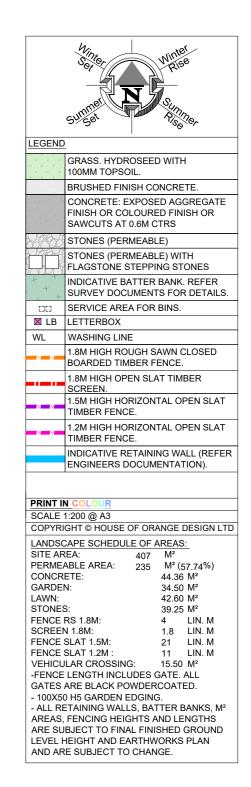
TITOKI

CIRRATUM

LAVENDER



LOT: 64 landscape Plan



Chris Harris Licensed Real Estate Salesperson 022 587 9179



Placement	Colour	Sample/notes
Roof	Grey Friars	
	Corrugated Colorsteel	
Fascia	Grey Friars	
Gutters	Grey Friars	
Downpipes	Grey Friars	
Soffites	Enclose ¼	
	Wattyl	
Joinery	Appliance White	
Cladding 1 Linea Weatherboard	Dawn Rain	
	Wattyl	
Cladding 2 - Axon	Winter Dreaming	
	Wattyl	
Garage door - colour	Grey Friars	
Profile	Futura Smooth	
Garage revels	Enclose ¼	
	Wattyl	
Front door – colour	Grey Frairs	
Profile	LT100	
Notes		

