





LOT: 61 Franz Josef







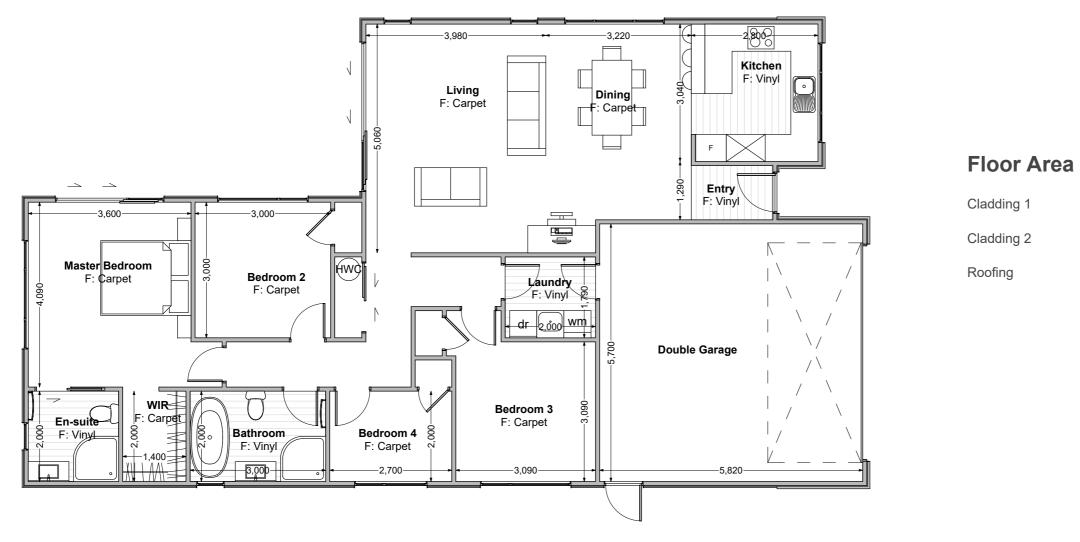


LOT: 61 Site Plan









LOT: 61 Floor Plan

a = 157m²

- = Linea Weatherboards on cavity
- = Stone on cavity
- = Corrugated Colorsteel











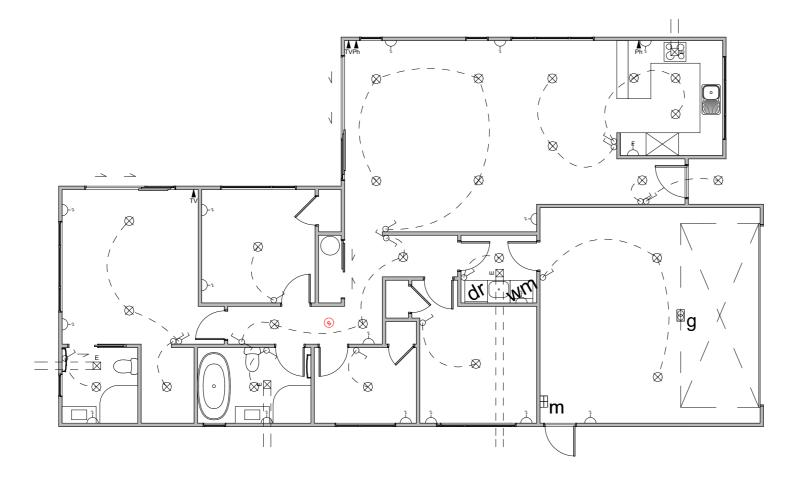










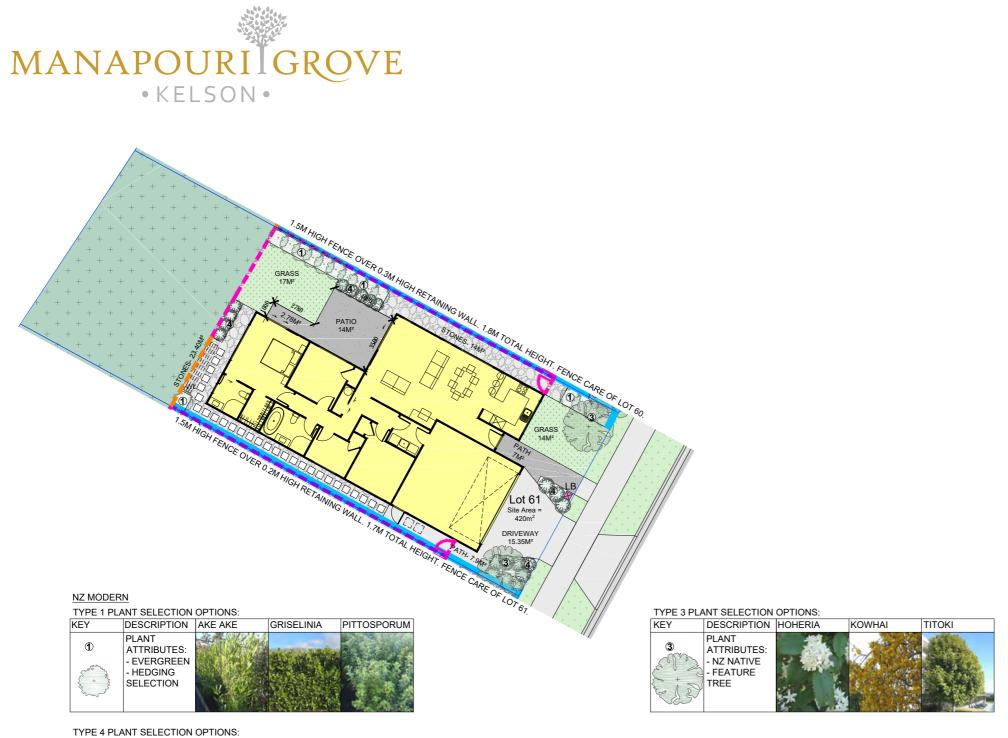




LOT: 61 Electrical Plan

Electrical Legend

Light switch ŚQ Two way light switch Feature light External wall light Recessed downlight Fluorecent light Power point Meter box Distribution board Вd Garage door motor Smoke detector × I Extractor fan Phone outlet Television outlet



MUEHLENBECKIA PSEUDOPANAX UGNI MOLINAE ASTONII CULTIVARS 'NZ CRANBERRY' DESCRIPTION APODASMIA ANEMANTHELE LESSONIANA ARTHROPODIUM ASTILIA CIRRATUM BANKSII KEY COROKIA FLAX HEBE LAVENDER SIMILIS OIOI BANKSII CULTIVARS CULTIVARS CULTIVARS WIND GRASS' 'RENGA RENGA' PLANT ATTRIBUTES: 4 EVERGREEN ALL AND SHRUBS (1M)

> **Chris Harris** Licensed Real Estate Salesperson 022 587 9179



LOT: 61 Landscape Plan

	Winter Shite Winter		
Number of the second se			
	net N Su		
	Surger Pisone		
LEGEND			
	GRASS. HYDROSEED WITH 100MM TOPSOIL.		
	BRUSHED FINISH CONCRETE.		
	CONCRETE: EXPOSED AGGREGATE FINISH OR COLOURED FINISH OR SAWCUTS AT 0.6M CTRS		
H86	STONES (PERMEABLE)		
	STONES (PERMEABLE) WITH FLAGSTONE STEPPING STONES		
+ + +	INDICATIVE BATTER BANK. REFER SURVEY DOCUMENTS FOR DETAILS.		
[]]	SERVICE AREA FOR BINS.		
LB			
WL	WASHING LINE 1.8M HIGH ROUGH SAWN CLOSED		
	BOARDED TIMBER FENCE.		
	1.8M HIGH OPEN SLAT TIMBER SCREEN.		
	1.5M HIGH HORIZONTAL OPEN SLAT TIMBER FENCE.		
	1.2M HIGH HORIZONTAL OPEN SLAT		
	TIMBER FENCE. INDICATIVE RETAINING WALL (REFER		
	ENGINEERS DOCUMENTATION).		
	N COLOUR		
SCALE 1:200 @ A3 COPYRIGHT © HOUSE OF ORANGE DESIGN LTD			
LANDSCAPE SCHEDULE OF AREAS:			
SITE AREA: 421 M² PERMEABLE AREA: 217 M² (51.54 %)			
CONCRETE: 47 M ²			
GARDEN: 23 M² LAWN: 31 M²			
STONES: 37.40 M ²			
	RS 1.8M: 5 LIN. M		
SCREEN 1.8M: - LIN. M FENCE SLAT 1.5M: 19 LIN. M			
	FENCE SLAT 1.2M : 10 LIN. M		
VEHICULAR CROSSING: 12.30 M ²			
-FENCE LENGTH INCLUDES GATE. ALL GATES ARE BLACK POWDERCOATED.			
- 100X50 H5 GARDEN EDGING.			
- ALL RETAINING WALLS, BATTER BANKS, M ² AREAS, FENCING HEIGHTS AND LENGTHS			
	ARE SUBJECT TO FINAL FINISHED GROUND		
LEVEL H	HEIGHT AND EARTHWORKS PLAN RE SUBJECT TO CHANGE.		
L			



Placement	Colour	Sample/notes
Roof	Ebony	
	Corrugated Colorsteel	
Fascia	Ebony	
Gutters	Ebony	
Downpipes	Ebony	
Soffites	Enclose 1/4 Wattyl	
Joinery	Matt Black	
Cladding 1 – Linea Weatherboards	Cotton Grey Wattyl	
Cladding 2 – Stone on Cavity	Southern Ledge Tarras Classic Stone	
Garage door - colour Profile	Ebony Futura Textured	
Garage revels	Cotton Grey Wattyl	
Front door – colour Profile	Matt Black LT00	
Notes		



LOT: 61 Colour selections