
Lot 16. Detailed Plans

HELVETIA ESTATE

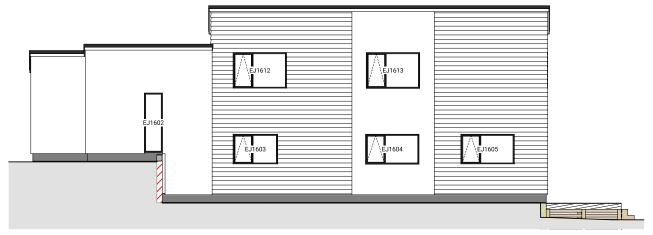






Lot 16. Helvetia estate






2 Lot 16 - North Elevation

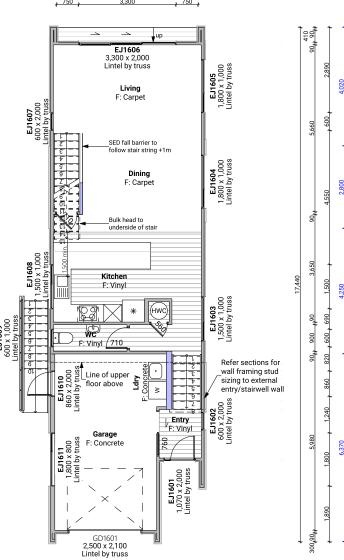


3 Lot 16 - West Elevation



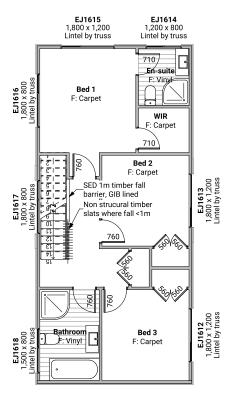
4 Lot 16 - South Elevation





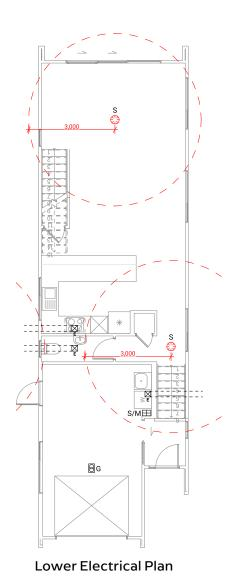
Floor Area			
Lower Floor Area	83.21m²		
Upper Floor Area	59.02m²		
Total Floor Area	142.23m²		

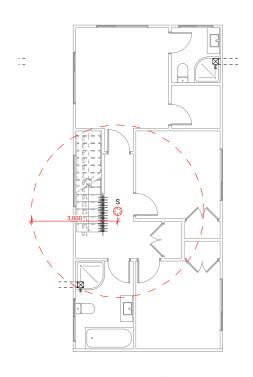




Floor Area		
Lower Floor Area	83.21m ²	
Upper Floor Area	59.02m²	
Total Floor Area	142.23m²	

•	90,	940	
	3,500	1,800	4,020
		+	
	90,	1,780	
		+	
11,349	4,435	1,800	2,800
	90,,	3,185	6
	3,055	1,500	4,529
3	* 06	344	





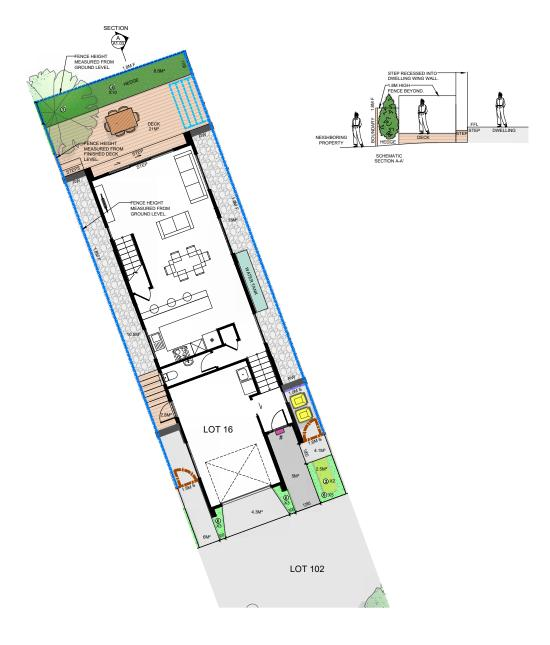
Upper Electrical Plan

S/M Smart Meter


G Garage door motor

S Smoke detector

Extractor fan



	Product	Colour/Finish		
EXTERIOR LOT 16				
Roof	Colorsteel Corrugated Trapezoidal	Flaxpod		
Fascia/Barge Boards	Fascia 155	Flaxpod		
Spouting	Marley Stormcloud PVC	White		
Downpipes	Marley Stormcloud PVC	White		
Retention Tank (if required)	Thintanks NZ	Birch Grey		
Cladding 1	Rockcote Integra	Half Black White		
Cladding 2	Linea Weatherboards	Wattyl Enclose 1/4		
Cladding 3	Axon 133	Touchstone 1/4		
Concrete Letterbox	Aluminium Pillar Flat Sloping Roof	Titania		
Garage Door	Dominator Montana	Titania		
Garage Door Reveals	Timber Painted	Titania		
Aluminium Joinery	Altus	Matt Flaxpod		
Aluminium Balustrading	Powdercoated	Matt Flaxpod		
(Residential Hardware to all alumi	nium joinery is colour matched to joinery)			
Front Door	STRATA TGV	Titania		
Front Door Handle	Residential Lever Hardware	Powdercoated Matt Appliance White		



Note: Decking and supporting timber posts and beams are left natural

All colour swatches are indicative only