


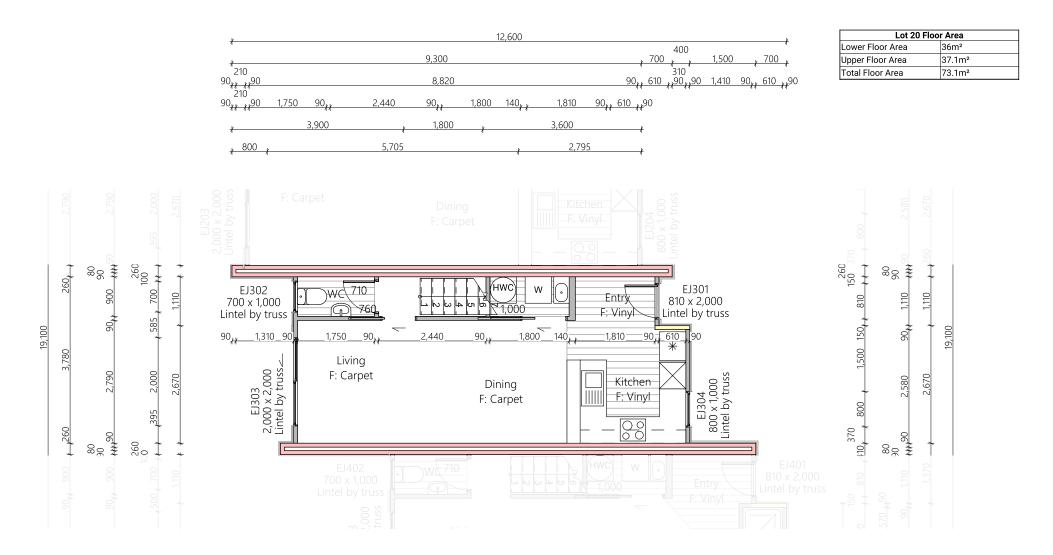
Glen Estate 64–66 GLEN RD, STOKES VALLEY

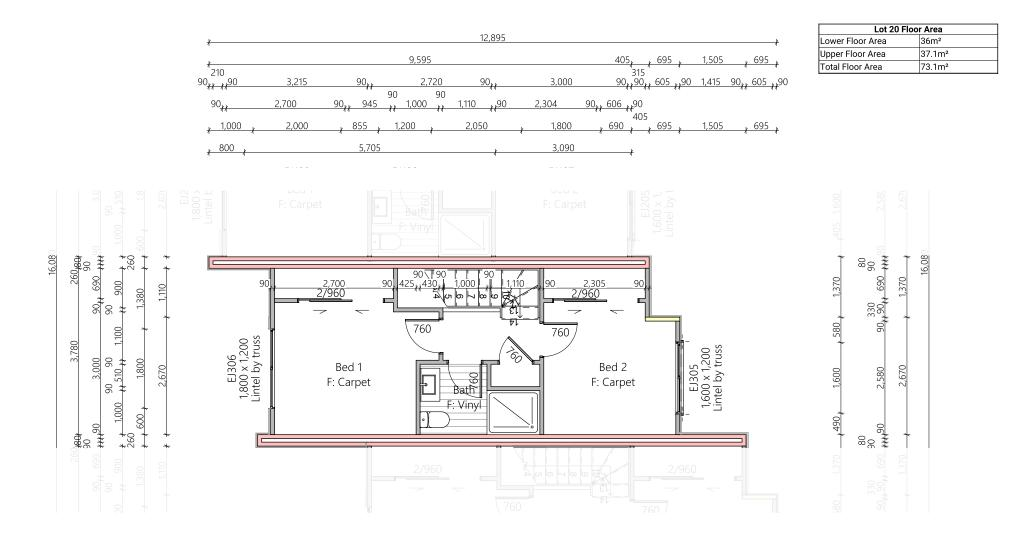




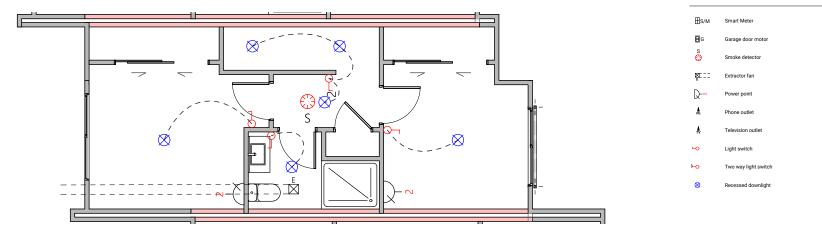




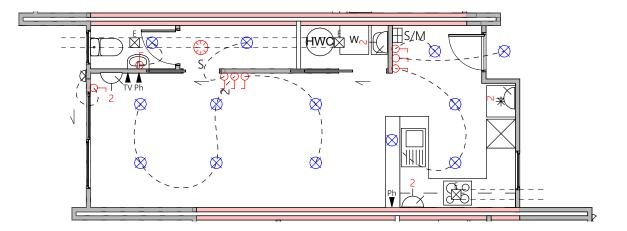




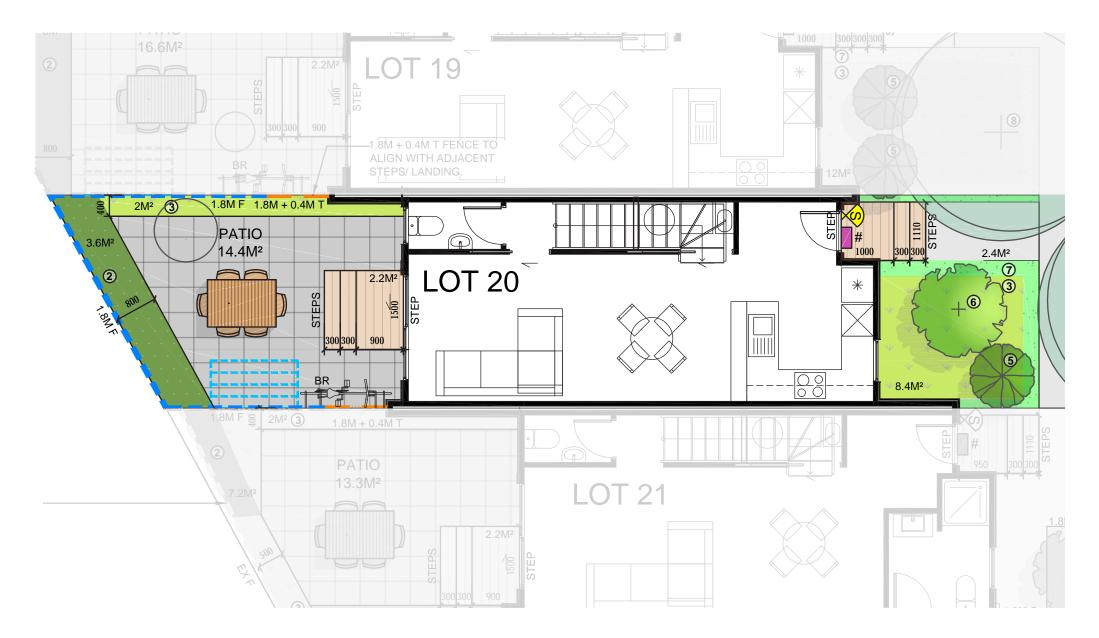
Level 1 Floor Plan



Upper Electrical Plan



Lower Electrical Plan



	Product	Colour/Finish
EXTERIOR LOT 20		
Roof	Colorsteel Trapezoidal	Flaxpod
Fascia/Barge Boards	Colorsteel	Flaxpod
Spouting	Colorsteel	Flaxpod
Downpipes	Colorsteel Marley PVC Colour (if retention tank)	Flaxpod OR Ironsand
Retention Tank (if required)	Thin Tanks NZ	Surf Mist
Soffits/Eaves	Painted	Wattyl Enclose Half
Cladding 1	Linea Weatherboards (painted) & Timber Posts at entry	Wattyl Wet Cement Half
Cladding 2	Axon Vertical (painted)	Wattyl Mintaro Slate
Cladding 3	Rockcote Plaster (painted)	Resene Half Black White
Concrete Letterbox	Painted	Wattyl Enclose Half
Aluminium Joinery (with clear glass)	Powdercoated	Flaxpod
(Residential Hardware to all aluminium	joinery is colour matched to joinery)	
Front Door	Vertical Groove	Flaxpod
Front Door Handle	Residential Lever Hardware	Powdercoat finish matched to door



All colour swatches are indicative only

10 • DETAILED PLANS DOCUMENT

Exterior Colour Selection