

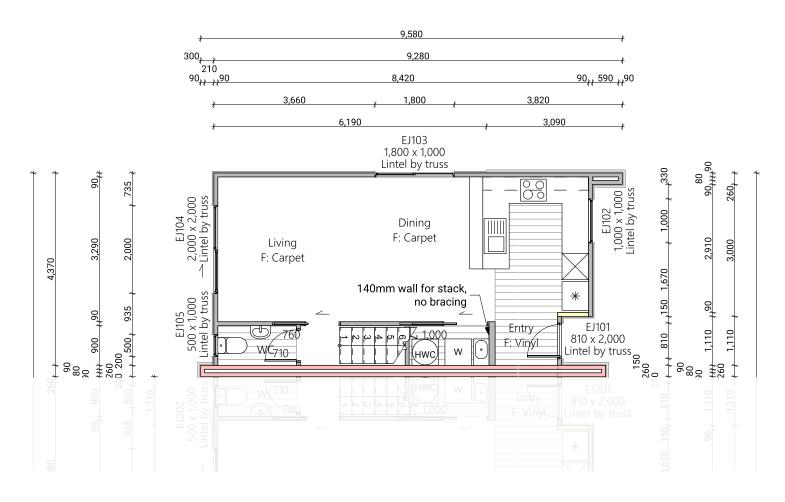


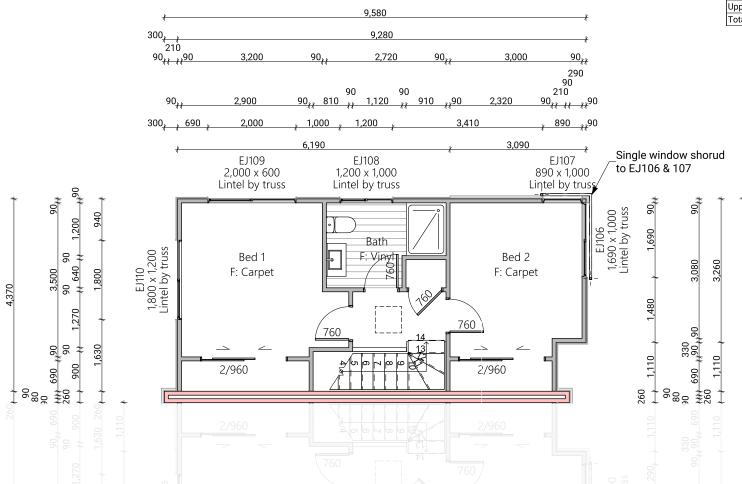


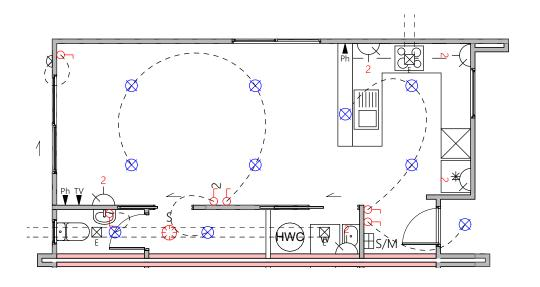


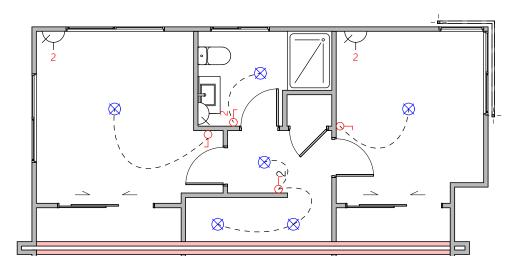


Lower Floor Area	38.18m²	
Upper Floor Area	41.00m²	
Total Floor Area	79.18m²	

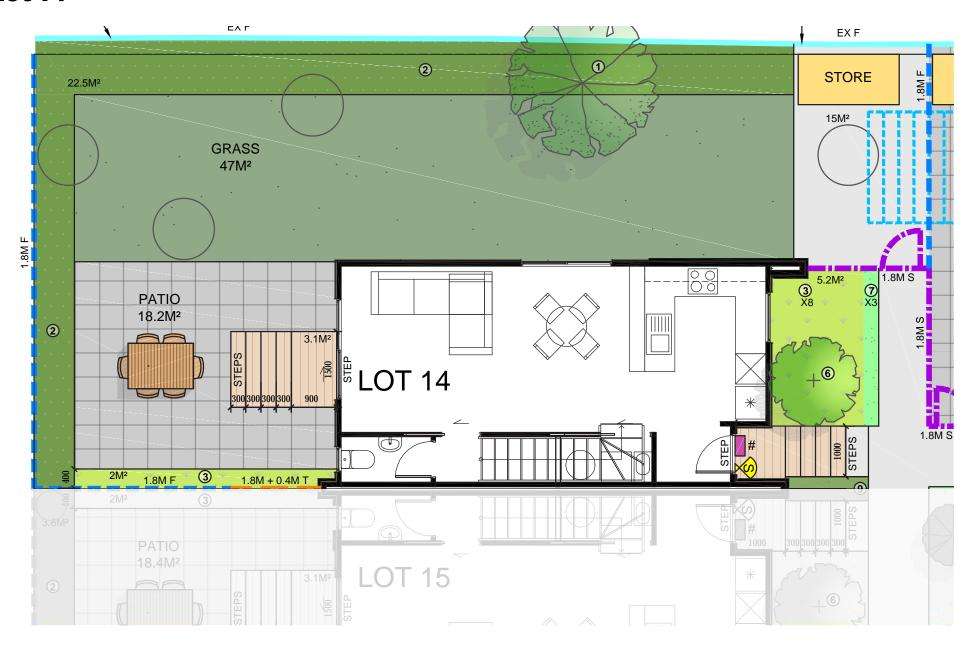









Lower Electrical Plan Upper Electrical Plan



	Product	Colour/Finish
EXTERIOR LOT 14		
Roof	Colorsteel Corrugated	Flaxpod
Fascia/Barge Boards	Colorsteel	Flaxpod
Spouting	Colorsteel	Flaxpod
Downpipes	Colorsteel Marley PVC Colour (if retention tank)	Flaxpod OR Ironsand
Retention Tank (if required)	Thin Tanks NZ	Monument
Soffits/Eaves	Painted	Wattyl Enclose Half
Cladding 1	Linea Weatherboards (painted)	Wattyl Dolphin Grey Double
Cladding 2	Board & Batten (painted)	Wattyl Enclose Half
Cladding 3	Cedar – vertical (stained)	Wattyl Forestwood (Iron Bark)
Concrete Letterbox	Painted	Wattyl Enclose Half
Aluminium Joinery (with clear glass)	Powdercoated	Flaxpod
(Residential Hardware to all aluminium	joinery is colour matched to joinery)	
Front Door	Vertical Groove	Flaxpod
Front Door Handle	Residential Lever Hardware	Powdercoat finish matched to door



All colour swatches are indicative only