

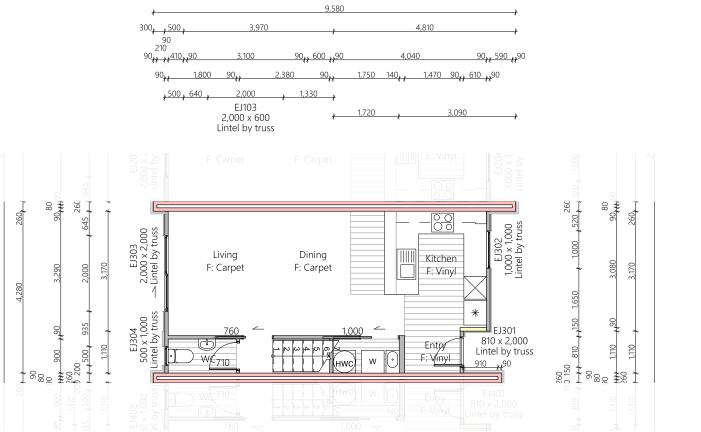
Glen Estate 64–66 GLEN RD, STOKES VALLEY







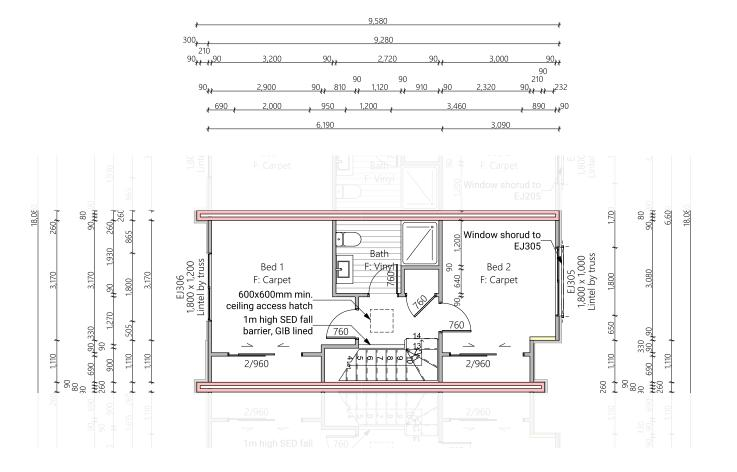


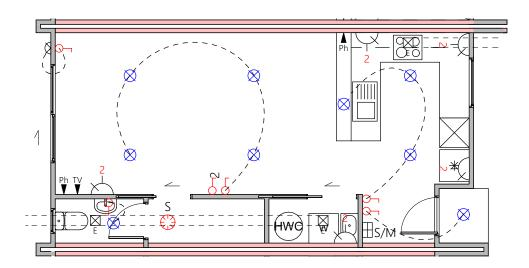


Lower Floor Area	38.47m ²
Upper Floor Area	41.40m ²
Total Floor Area	79.87m ²

Ground Floor Plan

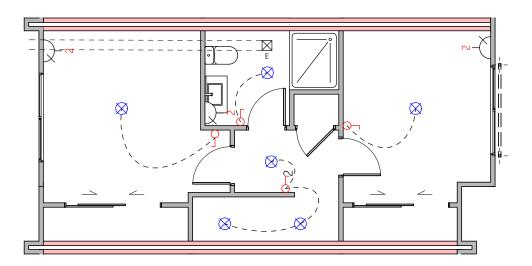
Lower Floor Area	38.47m²	
Upper Floor Area	41.40m²	
Total Floor Area	79.87m²	



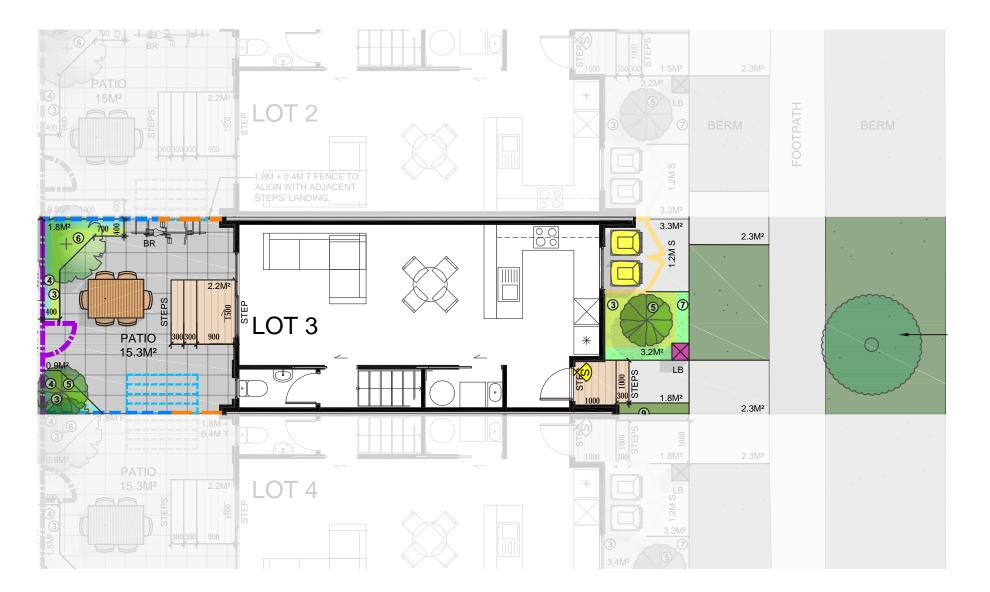


Lower Electrical Plan


⊞s/м	Smart Meter	₽-∾	Power point	<u>-0</u>	Light switch
ØG	Garage door motor	Ph	Phone outlet	2-0	Two way light switch
s O	Smoke detector	Å	Television outlet	⊗	Recessed downlight
¥	Extractor fan				



Upper Electrical Plan



	Product	Colour/Finish				
EXTERIOR LOT 3						
Roof	Colorsteel Corrugated	Flaxpod				
Fascia/Barge Boards	Colorsteel	Flaxpod				
Spouting	Colorsteel	Flaxpod				
Downpipes	Colorsteel Marley PVC Colour (if retention tank)	Flaxpod OR Ironsand				
Retention Tank (if required)	Thin Tanks NZ	Monument				
Soffits/Eaves	Painted	Wattyl Men In Black				
Cladding 1	Linea Oblique – vertical (painted)	Wattyl Men In Black				
Cladding 2	Rockcote Plaster (painted)	Resene Half Foggy Grey				
Cladding 3	Cedar – vertical (stained)	Wattyl Forestwood (Iron Bark)				
Concrete Letterbox	Painted	Wattyl Enclose Half				
Aluminium Joinery (with clear glass)	Powdercoated	Flaxpod				
(Residential Hardware to all aluminium joinery is colour matched to joinery)						
Front Door	Vertical Groove	Flaxpod				
Front Door Handle	Residential Lever Hardware	Powdercoat finish matched to door				



All colour swatches are indicative only

10 • DETAILED PLANS DOCUMENT Measurements are approximate and all imagery is artist impressions only.