



2 • DETAILED PLANS DOCUMENT

Exterior Render



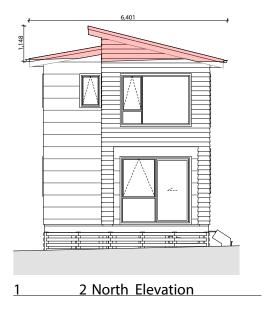
3 • DETAILED PLANS DOCUMENT

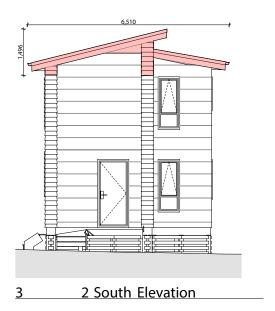
Interior Render

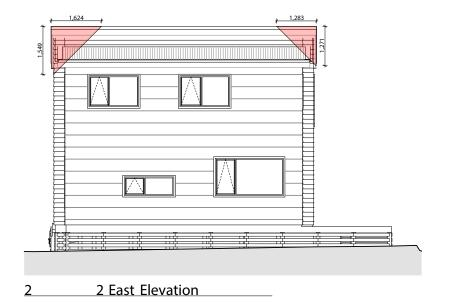


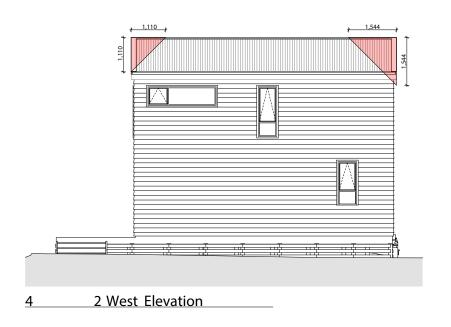
4 • DETAILED PLANS DOCUMENT

Site Plan



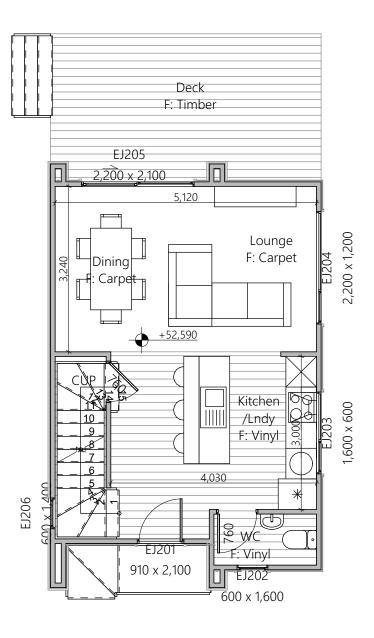






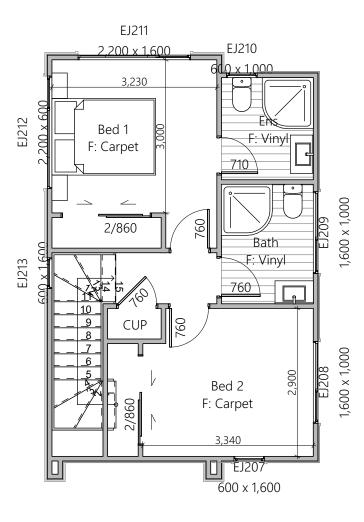
5 • DETAILED PLANS DOCUMENT

Elevations



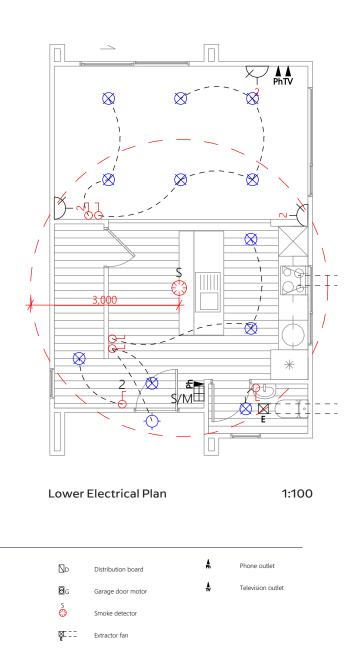
Proposed Lower Area = 39.25m² Proposed Upper Area = 41.68m² Proposed Floor Area = 80.93m²

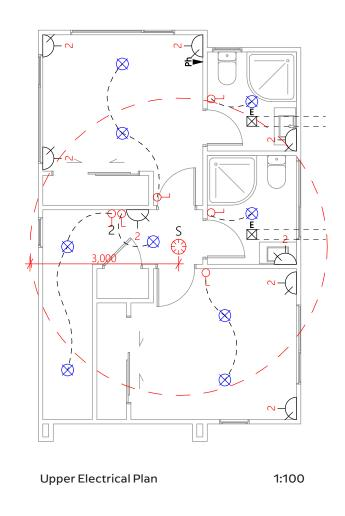
Proposed Lower Area = 39.25m² Proposed Upper Area = 41.68m² Proposed Floor Area = 80.93m²



7 • DETAILED PLANS DOCUMENT

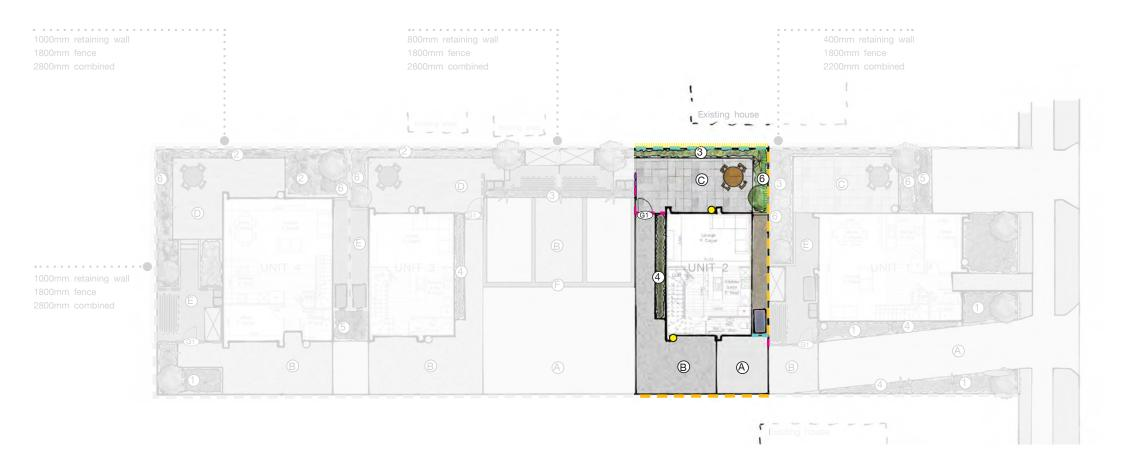
Level 1 Floor Plan





8 • DETAILED PLANS DOCUMENT


Electrical Plan



9 • DETAILED PLANS DOCUMENT

Landscape Plan

	Product	Colour/Finish
EXTERIOR		
Roof	Colorsteel Corrugated	Ebony
Fascia/Barge Boards	Timber, painted	Wattyl Enclose Quarter
Spouting	Colorsteel	Ebony
Downpipes	Colorsteel OR Marley PVC Colour (if retention tank)	Ebony OR Black
Retention Tank (if required)	Thintanks	Light Grey
Soffits	Painted	Wattyl Enclose Quarter
Cladding 1	Linea weatherboard, painted	Wattyl Metamorphic Double
Cladding 2	Stria (horizontal) cladding, painted	Wattyl Enclose Quarter
Concrete Letterbox	Painted	Wattyl Metamorphic Double
Garage Door	Nil	
Garage Door Reveal	Nil	
Aluminium Joinery (with clear glass)	Powdercoated	Matt Black/Ebony
Front Door	Vertical Groove	Black
Front Door Handle	Residential Lever Hardware	Powdercoat finish matched to door



All colour swatches are indicative only