7-6 Peel Place

WAINUIOMATA

Detailed Plans



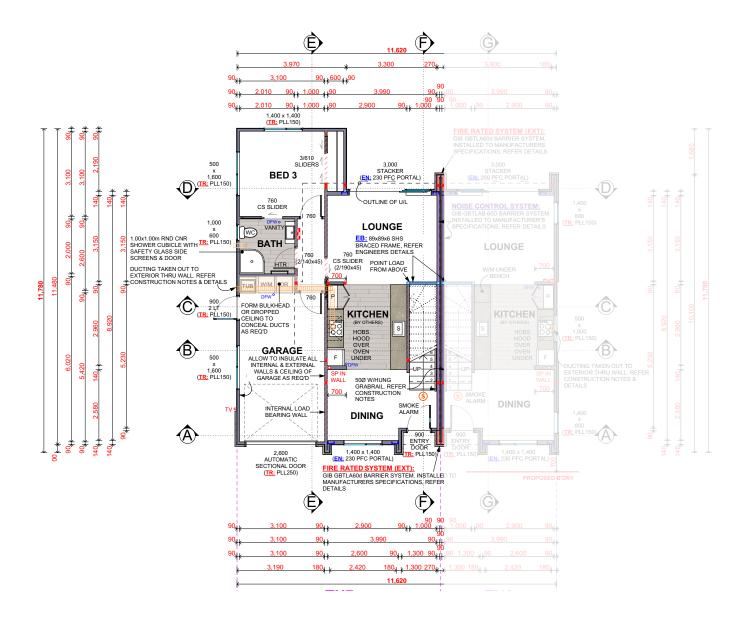






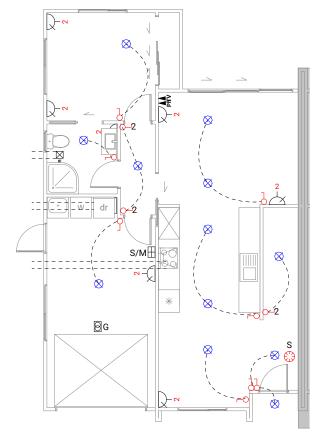


Total Floor Area: 123 sqm

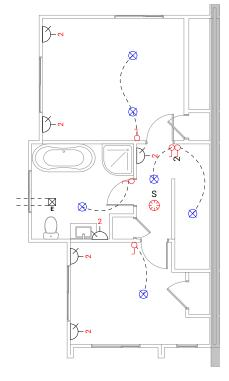


Total Floor Area: 123 sqm




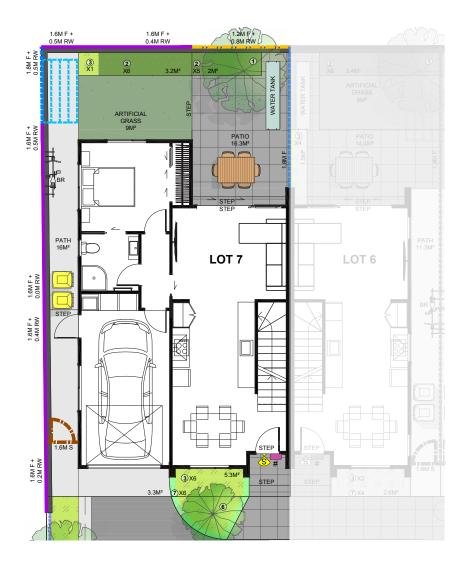


Lower Electrical Plan




Upper Electrical Plan





| | Product | Colour/Finish |
|----------------------------------------|----------------------------------------------------------------------------------------------|------------------------------------------------------------|
| EXTERIOR 7-6 PEEL PL | | |
| Roof | Colorsteel Trapezoidal | Flaxpod |
| Fascia/Barge Boards | Colorsteel | Flaxpod |
| Spouting | Colorsteel | Flaxpod |
| Downpipes | Colorsteel OR Marley PVC Colour (if retention tank) | Flaxpod OR Ironsand |
| Retention Tank | ThinTanks | Monument |
| Soffits | Painted | Wattyl Enclose Half |
| Cladding 1 | Linea weatherboard – painted | Wattyl True Grit |
| Cladding 2 | Cedar – stained | Wattyl Forestwood Colour: Buckthorn |
| Cladding 3 | Rockcote Integra Panel (painted 2 colours – see render for clarification of locations) | Resene Black White AND Resene Quarter Tapa (feature) |
| Concrete Letterbox | Painted | Wattyl True Grit |
| Garage Door | Dominator Valero smooth | Flaxpod |
| Garage Door Reveal | Timber Painted | Wattyl Dolphin Grey |
| Aluminium Joinery (with clear glass) | Powdercoated | Silver Pearl |
| (Residential Hardware to all aluminium | n joinery is colour matched to joinery) | |
| Front Door | Vertical Groove | Flaxpod |
| Front Door Handle | Residential Lever Hardware | Powdercoat finish matched to door |

Note: Decking and supporting timber posts and beams are left natural



Cladding 2

All colour swatches are indicative only

Cladding 3

Cladding 1