4-6 Peel Place

WAINUIOMATA

Detailed Plans









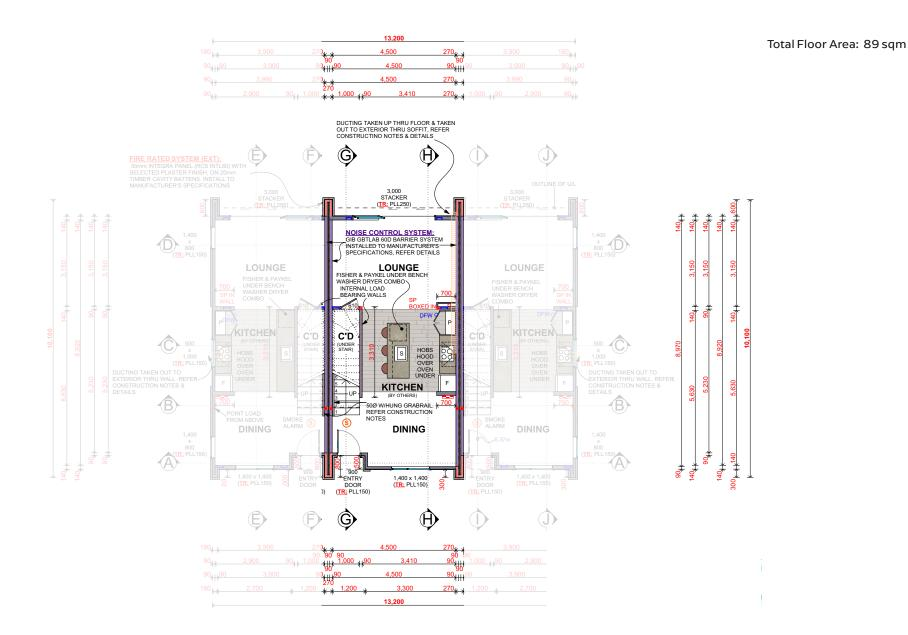






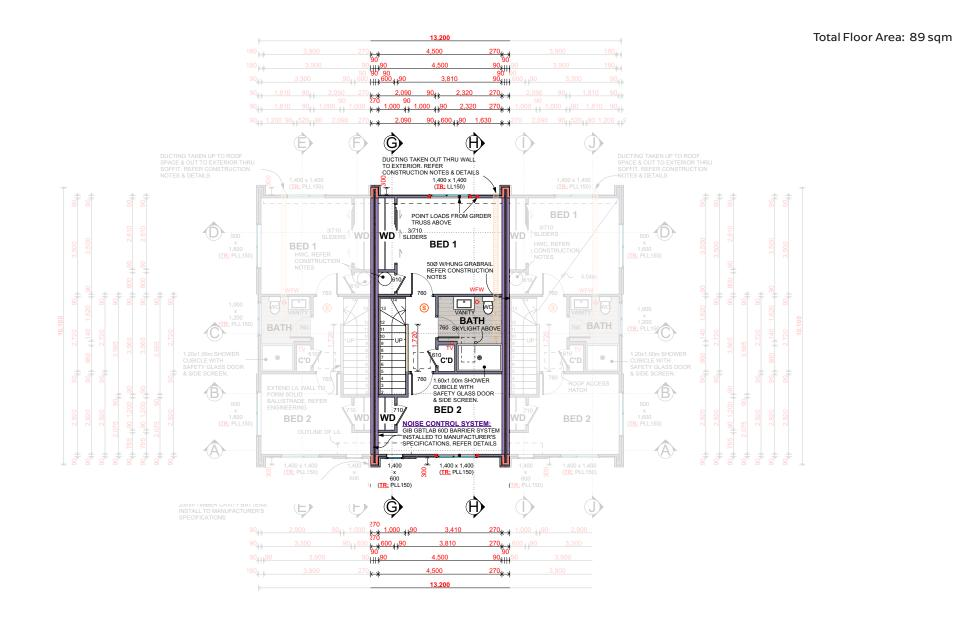


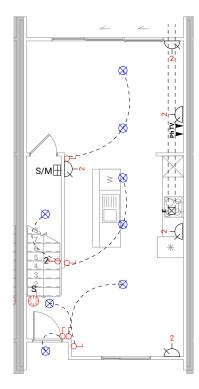
4-6 PEEL PLACE



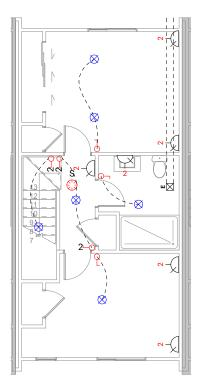
Ground Floor Plan

4-6 PEEL PLACE





Lower Electrical Plan

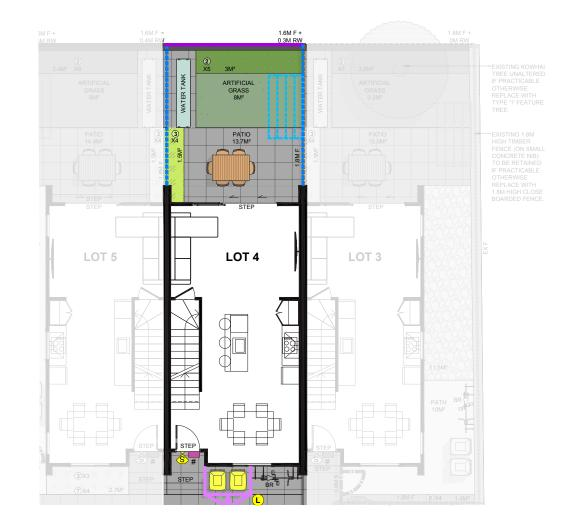









8 • DETAILED PLANS DOCUMENT



Landscape Plan

	Product	Colour/Finish
EXTERIOR 4-6 PEEL PL		
Roof	Colorsteel Trapezoidal	Flaxpod
Fascia/Barge Boards	Colorsteel	Flaxpod
Spouting	Colorsteel	Flaxpod
Downpipes	Colorsteel OR Marley PVC Colour (if retention tank)	Flaxpod OR Ironsand
Retention Tank	ThinTanks	Monument
Soffits	Painted	Wattyl Enclose Half
Cladding 1	Linea weatherboard – painted	Wattyl Charcoal
Cladding 2	Cedar – stained	Wattyl Forestwood Colour: Teak
Cladding 3	Rockcote Integra Panel (painted 2 colours – see render for clarification of locations)	Resene Black White AND Resene Quarter Tapa (feature)
Concrete Letterbox	Painted	Wattyl Charcoal
Garage Door	N/A	N/A
Garage Door Reveal	N/A	N/A
Aluminium Joinery (with clear glass)	Powdercoated	Silver Pearl
(Residential Hardware to all aluminium	joinery is colour matched to joinery)	
Front Door	Vertical Groove	Flaxpod
Front Door Handle	Residential Lever Hardware	Powdercoat finish matched to door



All colour swatches are indicative only

Exterior Colour Selection