

Lot 4



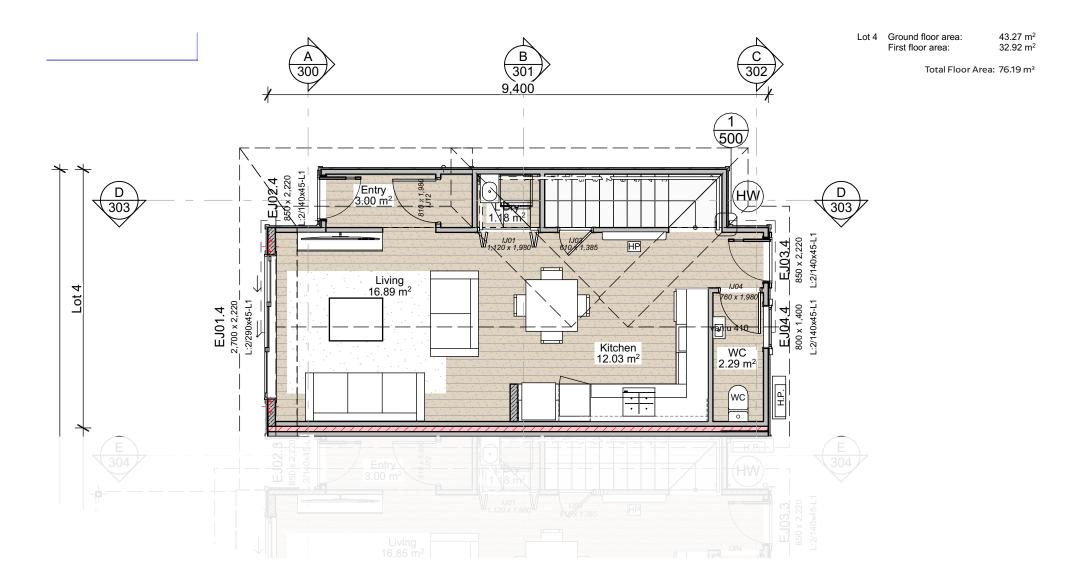
North-East Elevation



DETAILED PLANS DOCUMENT

Elevations

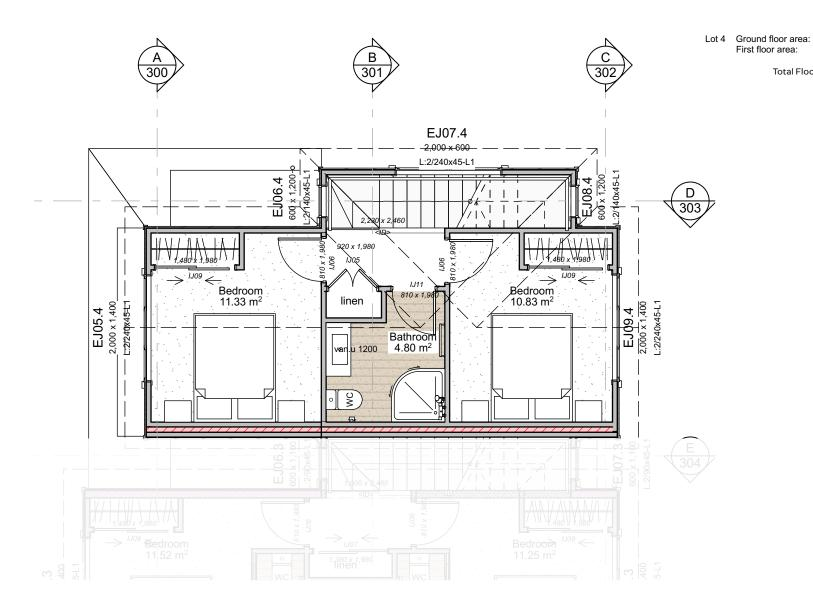
Lot 4



Lot 4

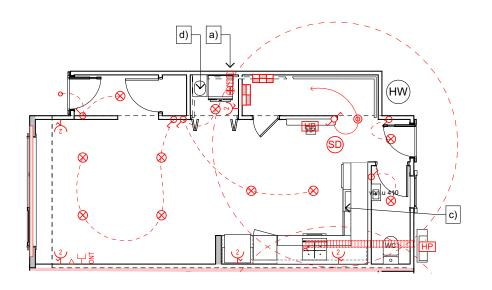
 $43.27 \ m^2 \\ 32.92 \ m^2$

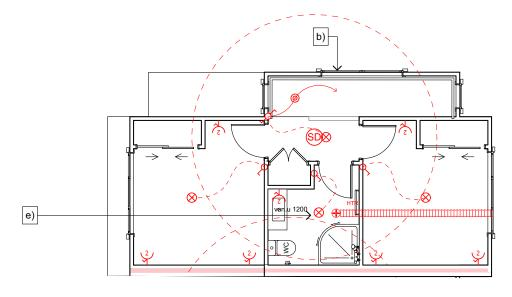
Total Floor Area: 76.19 m²



DETAILED PLANS DOCUMENT

Level 1 Floor Plan





Lower Electrical Plan Upper Electrical Plan

Meter box - Internal Smart Meter

Distribution board

Ceiling mounted exhaust fan, Manrose Pro-series 150mm SFLP150T.

Ceiling mounted light, owner to specify.

Two way light switch. 1m above floor level TBC.

Rangehood, to be installed to extract a minimum 1,920UH to suit open plan kitchen, lounge & dining area.

Powerpoint.

Ceiling mounted exhaust fan, Manrose Pro-series 150mm SFLP150T.

Security Lighting

Data outlet.

To Data outlet.

To Outlet

Try outlet

Try outlet

The Rangehood, to be installed to extract a minimum 1,920UH to suit open plan kitchen, lounge & dining area.

DETAILED PLANS DOCUMENT


Electrical Plan



DETAILED PLANS DOCUMENT

Landscape Plan

	Product	Colour/Finish
EXTERIOR		
Roof	Colorsteel Corrugated	Flaxpod
Fascia/Barge Boards	Timber, painted	Wattyl Enclose Half
Spouting	Colorsteel	Flaxpod
Downpipes	Marley PVC Coloured (Retention tanks)	Ironsand
Retention Tanks	TBC	TBC
Soffits/Eaves	Painted	Wattyl Enclose Half
Cladding 1	Linea weatherboard, painted	Wattyl Dolphin Grey Half
Cladding 2	Axon (vertical) cladding, painted	Wattyl Dug Out
Cladding 3	Window facings, boxed corners, (verandah beam and posts if applicable), painted	Wattyl Enclose Half
Concrete Letterbox	Nil	
Garage Door	Nil	
Garage Door Reveal	Nil	
Aluminium Joinery (with clear glass)	Powdercoated	Appliance White
(Residential Hardware to all aluminium	joinery is colour matched to joinery)	
Front Door	Vertical Groove	Flaxpod
Front Door Handle	Residential Lever Hardware	Powdercoat finish matched to door



All colour swatches are indicative only