

Lot 2 41-43 MAIN ROAD



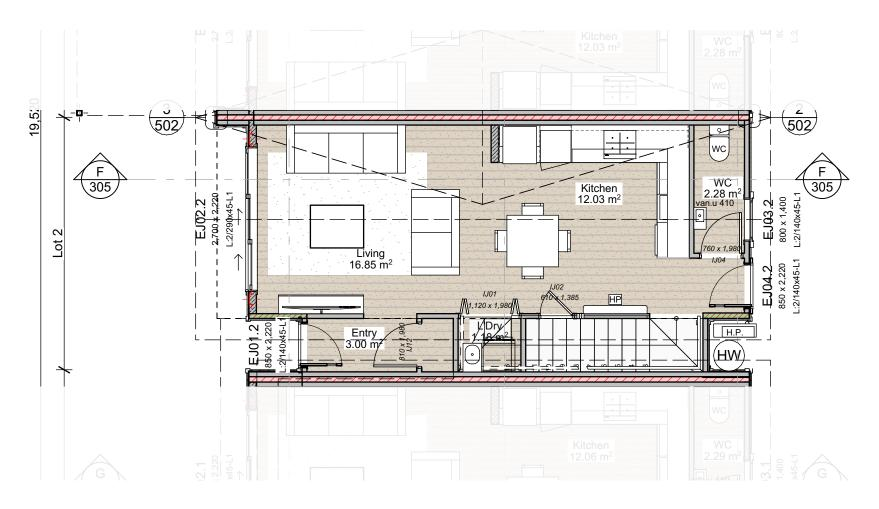
North-East Elevation



DETAILED PLANS DOCUMENT Elevations

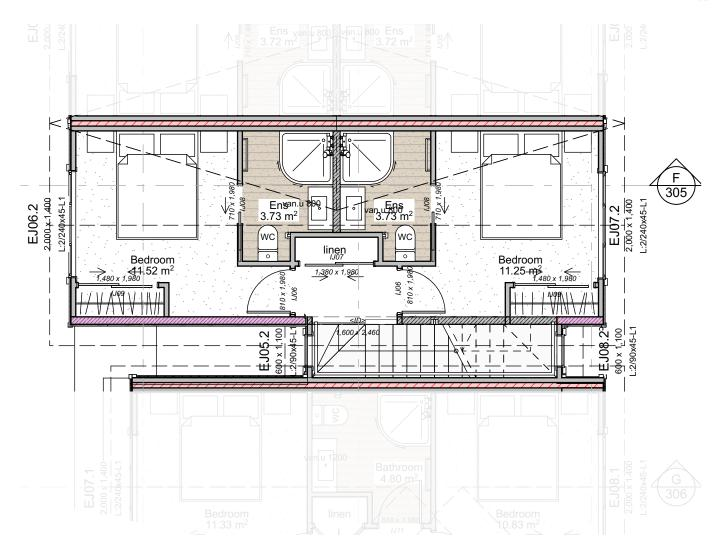
Lot 2 Ground floor area: 43.27 m² First floor area: 37.2 m²

Total Floor area: 80.47 m²



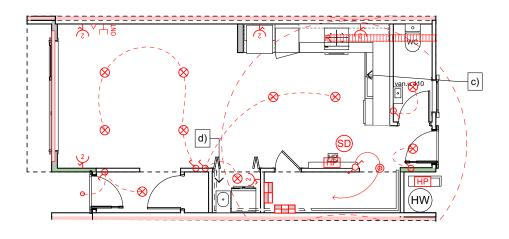
Lot 2 Ground floor area: 43.27 m² First floor area: 37.2 m²

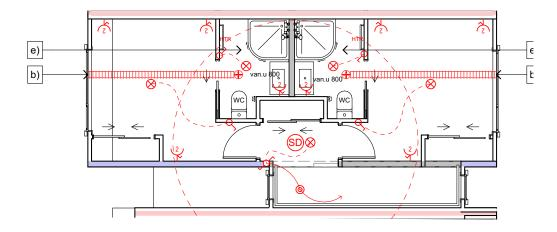
Total Floor area: 80.47 m²



DETAILED PLANS DOCUMENT

Level 1 Floor Plan



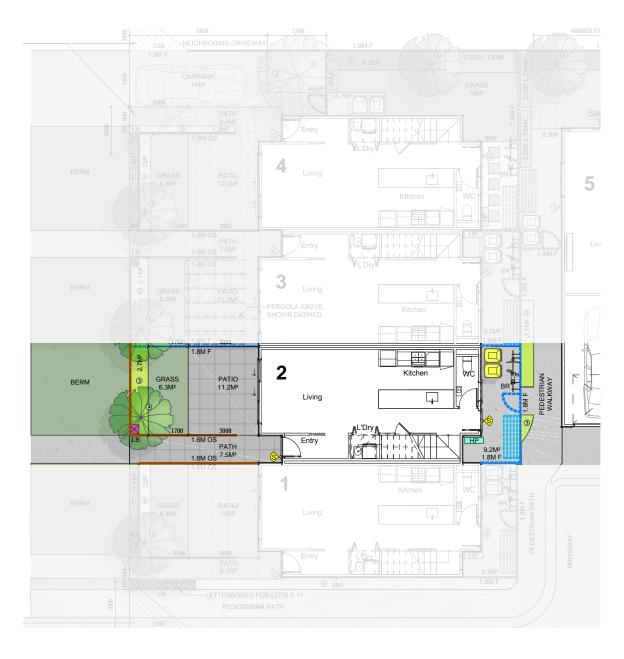


Lower Electrical Plan Upper Electrical Plan




DETAILED PLANS DOCUMENT

Electrical Plan



	Product	Colour/Finish
EXTERIOR		
Roof	Colorsteel Corrugated	Flaxpod
Fascia/Barge Boards	Timber, painted	Wattyl Enclose Half
Spouting	Colorsteel	Flaxpod
Downpipes	Marley PVC Coloured (Retention tanks)	Ironsand
Retention Tanks	TBC	TBC
Soffits/Eaves	Painted	Wattyl Enclose Half
Cladding 1	Linea weatherboard, painted	Wattyl Dolphin Grey Half
Cladding 2	Axon (vertical) cladding, painted	Wattyl Dug Out
Cladding 3	Window facings, boxed corners, (verandah beam and posts if applicable), painted	Wattyl Enclose Half
Concrete Letterbox	Nil	
Garage Door	Nil	
Garage Door Reveal	Nil	
Aluminium Joinery (with clear glass)	Powdercoated	Appliance White
(Residential Hardware to all aluminium	n joinery is colour matched to joinery)	
Front Door	Vertical Groove	Flaxpod
Front Door Handle	Residential Lever Hardware	Powdercoat finish matched to door



All colour swatches are indicative only