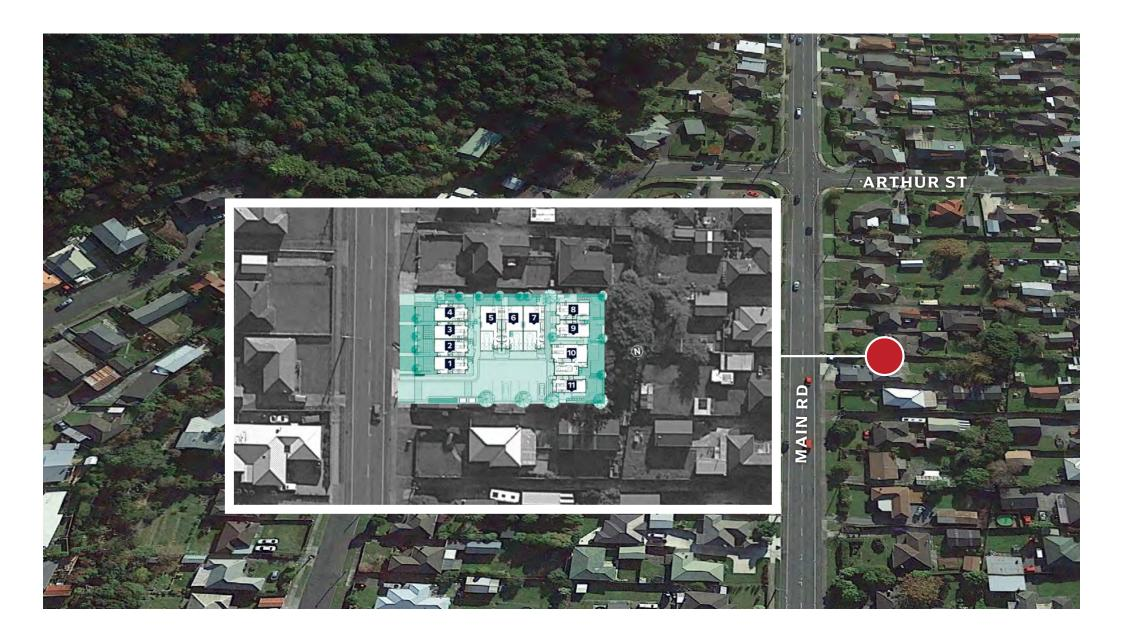
TIT

41–43 Main Rd WAINUIOMATA



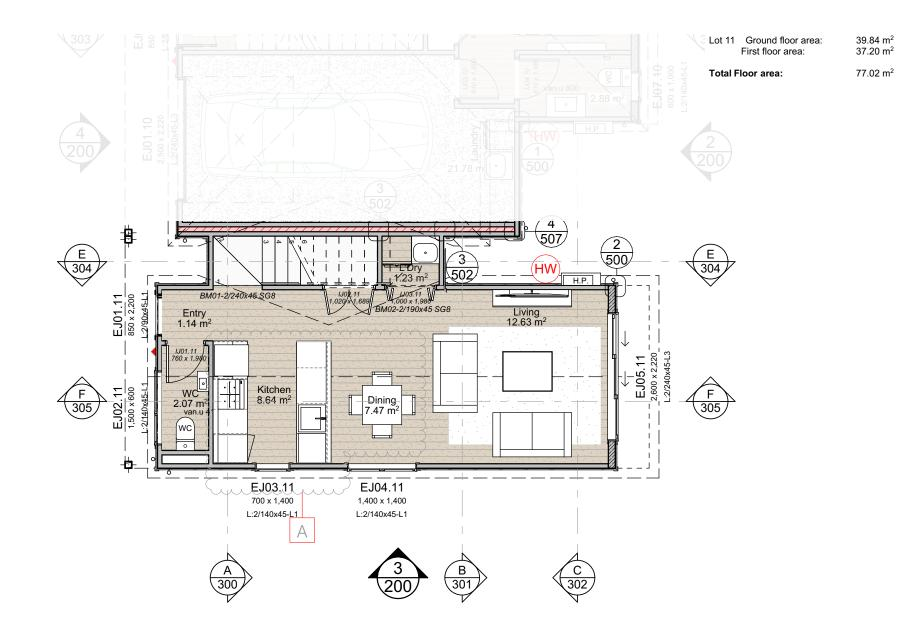


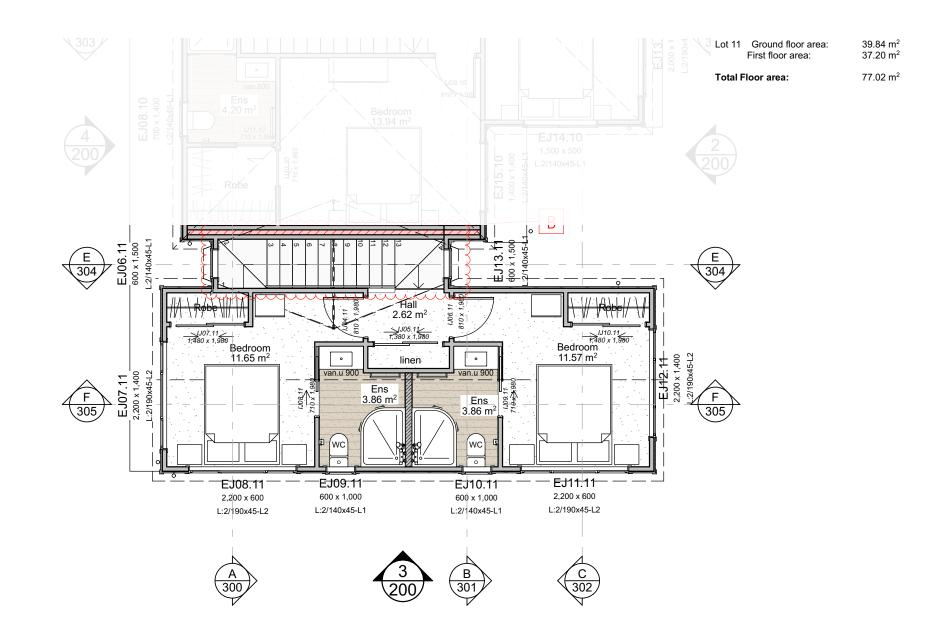
Exterior Render

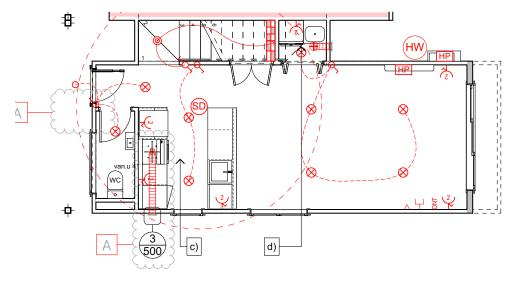




41-43 MAIN ROAD

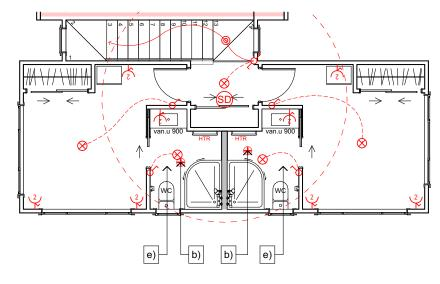




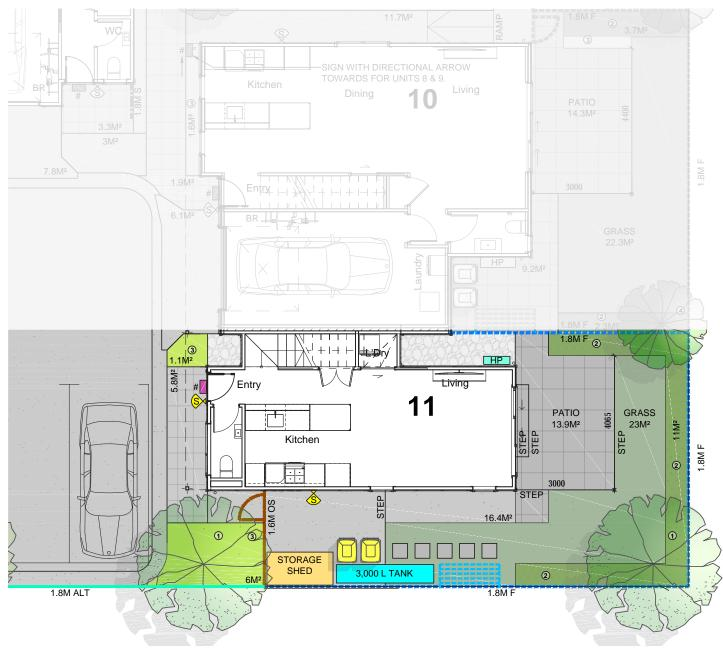


Lower Electrical Plan

	Meter box - Internal Smart Meter	0000000	Ceiling mounted exhaust fan, Manrose Pro-series 150mm SELP150T	8	Recessed Downlight
	Distribution board			0	Security Lighting
0	Ceiling mounted light, owner to specify.	HWO	Hot water cylinder, New Electric.	Δ	Data outlet.
ø	Two way light switch. 1m above floor	60	Smoke alarms - refer to notes	Ŷ	TV outlet
JU .	level TBC.	HP	Heat Pump, owner to confirm	ONT	Fibre
ď	One way light switch. 1m above floor level TBC.	R	Rangehood, to be installed to extract a minimum 1,920L/H to suit open plan kitchen, lounge & dining area.		
HIR	Heated towel rail, built in timer, install switch at comfortable height to owner.	Ŷ	Powerpoint.		




Upper Electrical Plan



8 • DETAILED PLANS DOCUMENT

Landscape Plan

	Product	Colour/Finish	
EXTERIOR			
Roof	Colorsteel Corrugated	Flaxpod	
Fascia/Barge Boards	Timber, painted	Wattyl Enclose Half	
Spouting	Colorsteel	Flaxpod	
Downpipes	Marley PVC Coloured (Retention tanks)	Ironsand	
Retention Tanks	ТВС	ТВС	
Soffits/Eaves	Painted	Wattyl Enclose Half	
Cladding 1	Linea weatherboard, painted	Wattyl Dug Out	
Cladding 2	Window facings, boxed corners, (verandah beam and posts if applicable), painted	Wattyl Enclose Half	Roof
Concrete Letterbox	Nil		
Garage Door	Dominator Milano Smooth	Flaxpod	
Garage Door Reveal	Timber, painted	Wattyl Enclose Half	
Aluminium Joinery (with clear glass)	Powdercoated	Appliance White	Dolphi
(Residential Hardware to all aluminium	joinery is colour matched to joinery)	-	Bolpin
Front Door	Vertical Groove	Flaxpod	
Front Door Handle	Residential Lever Hardware	Powdercoat finish matched to door	



All colour swatches are indicative only