370 Stokes Valley RoadLower Hutt





Indicative Perspective Block A

370 **Stokes Valley Rd Lower Hutt**

- Open plan design

- Bathroom, guest WC & semi-ensuite for most units

- 12 month replacement guarantee on landscape planting

At a Glance:


- A total of 17 townhouses in four blocks:
- 1 x One bedroom townhouse
- 16 x Two bedroom townhouses
- High quality finishes
- Juliet balconies in bedrooms (selected units)
- Open views of park next door
- Bus stop on the doorstep
- 10 minute walk to local shopping centre & supermarket
- Clean, modern claddings and colour scheme
- Low maintenance living
- Above code specification for insulation
- Fireproof (60min burn time) & soundproofing offers
- exceptional isolation between townhouses



Indicative Perspective Living Unit 11



Indicative Perspective Block D







Indicative Perspectives Outdoor areas



Indicative Perspective Bedroom



Indicative Perspective Kitchen Unit 16

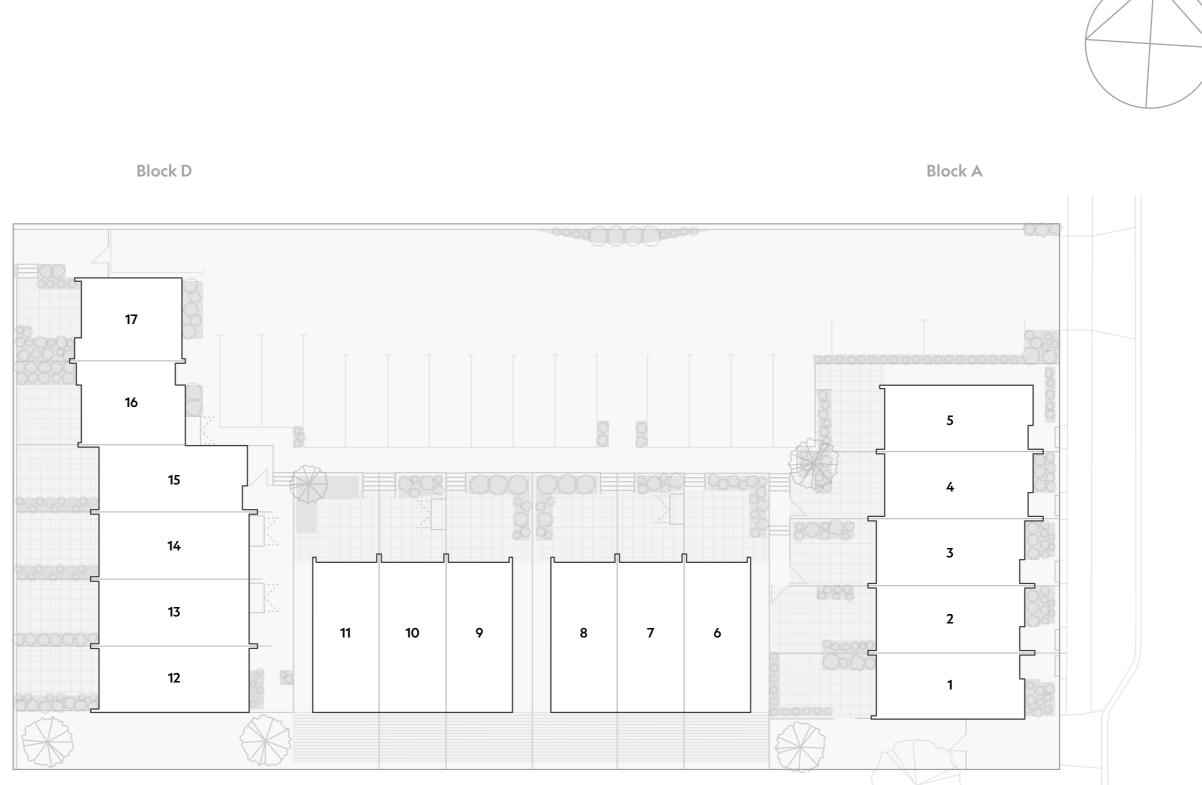


Indicative Perspective Block B



Indicative Perspective Reverse Block A



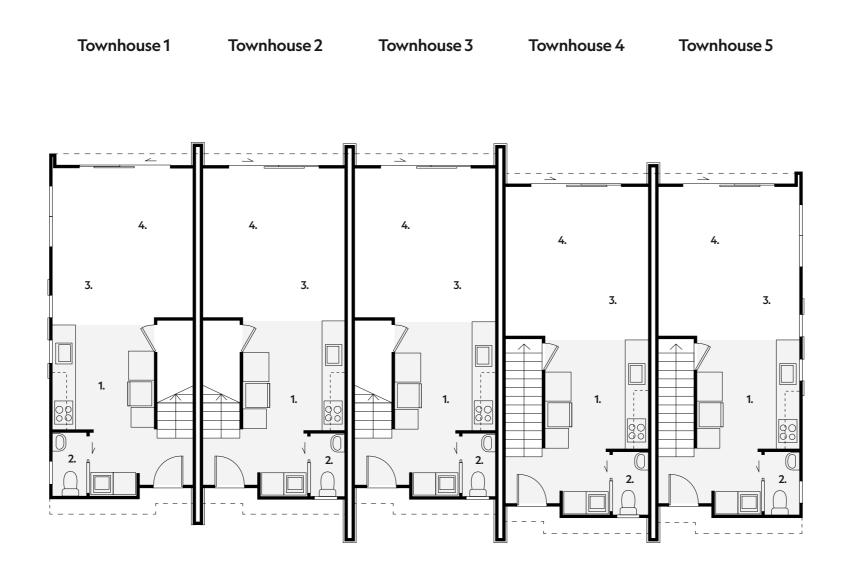


Stokes Valley Road

Block C

Block B

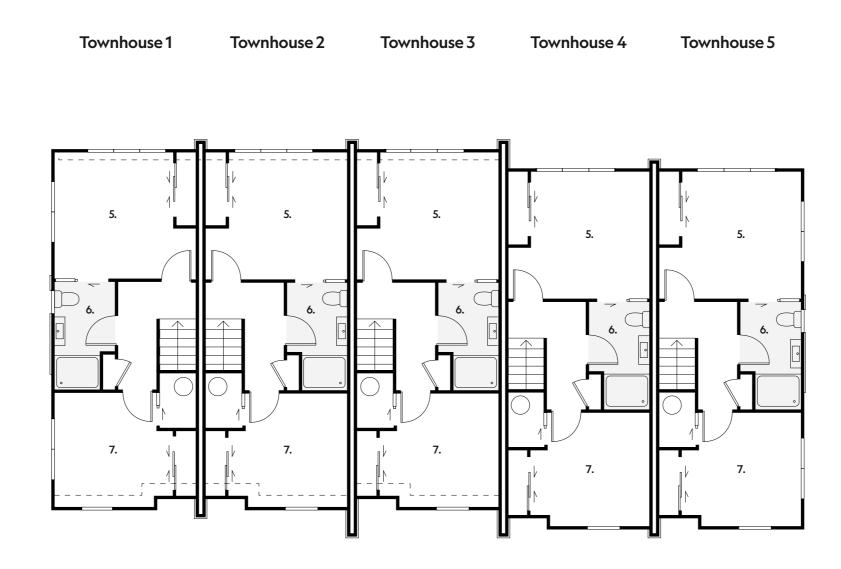
Floorplans – Block A



1. Kitchen 2. Guest WC 3. Dining 4. Living

Lower Level

Floorplans – Block A



Upper Level

- 5. Bedroom 1
- 6. Bathroom/Ensuite
- 7. Bedroom 2

Elevations - Block A



East

North







Floorplans – Block B

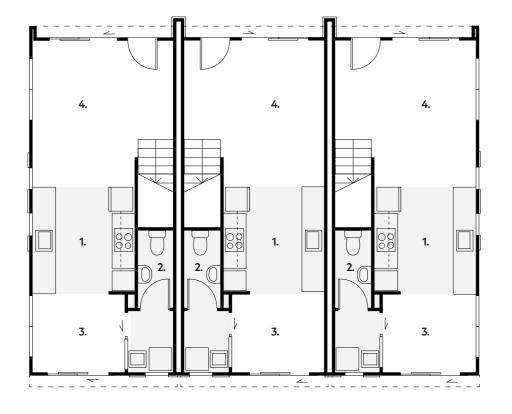
Townhouse 8

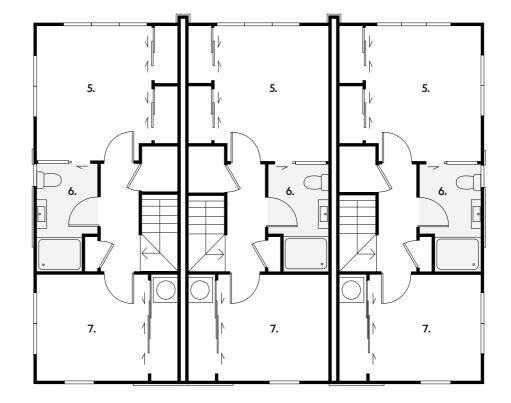
Townhouse 7

Townhouse 6

Townhouse 8

Townhouse 7





Lower Level

Upper Level

Townhouse 6

- 1. Kitchen
- 2. Guest WC
- 3. Dining
- 4. Living
- 5. Bedroom 1
- 6. Bathroom/Ensuite
- 7. Bedroom 2

Elevations – Block B



North







Floorplans – Block C

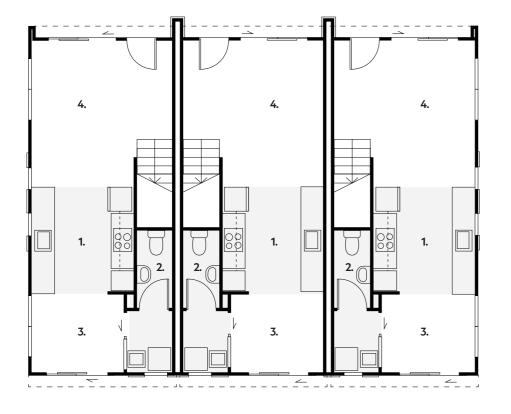
Townhouse 11

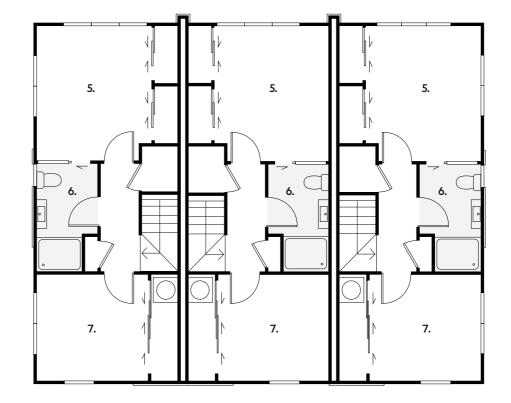
Townhouse 10

Townhouse 9

Townhouse 11

Townhouse 10





Lower Level

Upper Level

Townhouse 9

- 1. Kitchen
- 2. Guest WC
- 3. Dining
- 4. Living
- 5. Bedroom 1
- 6. Bathroom/Ensuite
- 7. Bedroom 2

Elevations – Block C



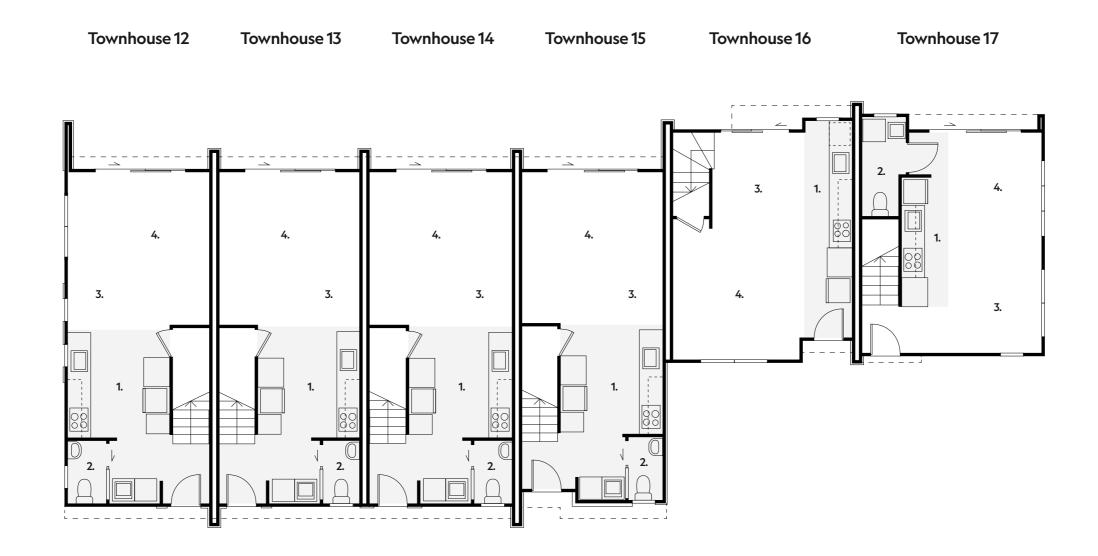
North







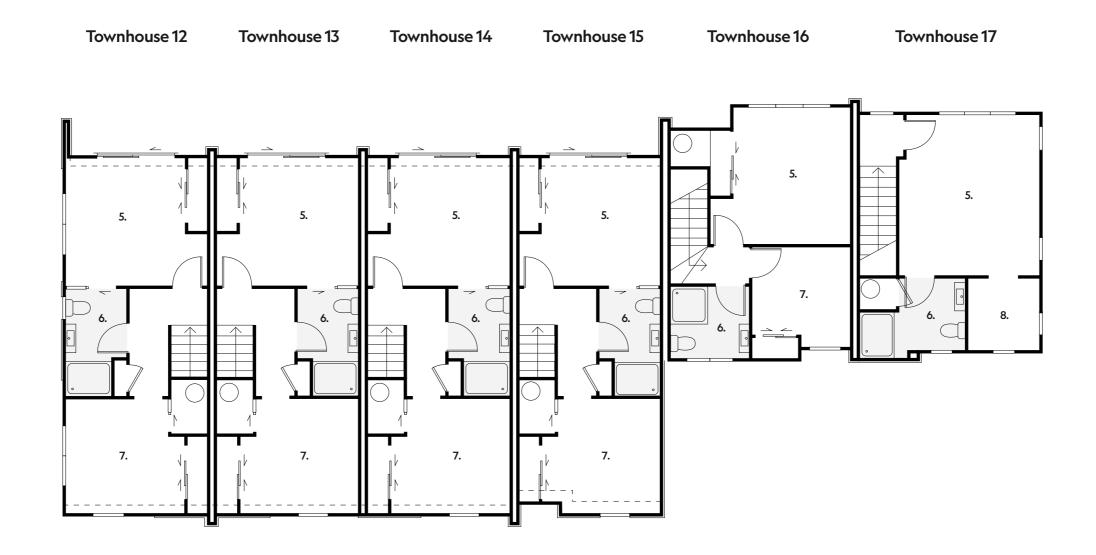
Floorplans – Block D



1. Kitchen 2. Guest WC 3. Dining 4. Living

Lower Level

Floorplans – Block D



- 5. Bedroom 1
- 6. Bathroom/Ensuite
- 7. Bedroom 2
- 8. Walk-in Wardrobe

Upper Level

Elevations – Block D







East



West

North

Specifications*

Kitchen

Bench Top • Engineered Stone Sink • Stainless Steel Sink Sink Mixer • Levivi Range Base Unit • Base Units High Standard Melteca Hardware • Quality Drawer & Hinge Hardware (Soft Close) Oven • Panasonic Under Bench Oven HL-FN645SJPQ Hob • Panasonic Ceramic Cooktop KY-R645RLJPQ Dishwasher • Panasonic Dishwasher NP-6R2MUQNZ Waste Disposal Unit • Insinkerator 0.55hp Waste Disposer 1D56 Rangehood • Ariston Undermount Rangehood ARU52AX-L Splashback • Glass Splashback Fitted Waste Bin • Fitted Waste Bin

Bathrooms

Shower • Acrylic shower liner, Glass Partition & Door Shower Mixer • LeVivi Range Slide Shower Head • LeVivi Range Mirror • Polished Edge Mirror to suit vanity size Toilet Suites • LeVivi Range Tapware • Levivi Range Bathroom Venting • Bathroom Mechanically Vented Towel Rail • Wall Mounted Heated Towel Rail Toilet Roll Holder Vanity • LeVivi York 750mm Wall-Hung Vanity LEVYO75SDWVWH LeVivi Surrey 600mm Wall-Hung Vanity LEVSUR600WHWH LeVivi Leeds 570mm Wall-Hung Vanity LEVLEE40WHDW

Windows & Doors

Windows & External Doors • All Windows & Exterior Doors Double Glazed Aluminium Front Door • Aluminium Frame & Door Internal Doors • Paint Quality Hollow Core Doors Skirting & Architrave • Trim in Paint Quality Pine to Wet Areas, MDF Trim to Other Areas Door Hardware • Schlage Medio Alba Satin Chrome Bedroom Blinds • Block out roller blinds Laundry

Modern Integrated Laundry Package • Joinery, Benchtop and Tapware to suit front-loading washer or washer/dryer.

Water

Water Heater • Rheem 180lt Electric Water Cylinder 31218015

*Some products may become unavavilable or discontinued during the course of construction. In situations where a product is no longer suitable we will substitute for a product of the same or geater value.

Heating

Heat Pump In Living Area • 5-6kw Heatpump

Wall Insulation • Premier Insulation R2.6 Wall Insulation 90mm Ceiling Insulation • Premier Insulation R4.0 Ceiling Insulation 195mm Party Walls Sound & Fire Insulation • INTEGRA Lightweight Concrete Inter-tenancy System with Double Sided R2.6 Wall Insulation 90mm

Plasterboard Linings & Trim

Gib • Plastered to Level 4 Paint Finish Scotia • Square Stop Trim • Level 4 Paint Finish

Flooring

Lower Level: Kitchen, Guest WC • Woodgrain Vinyl Plank Living, Bedrooms, Hallway, Stairs, Wardrobes & Cupboards • Miro Carpet 50oz Cutpile Underlay • Sleepyhead 10mm/90kg Upper Level Bathrooms & Ensuites • Woodgrain Vinyl Plank

Cladding & Roofing

Cladding • Resene Rockcote INTEGRA Lightweight Concrete Facade System Cladding • Cedar Roofing • Five Rib Longrun Roofing System Spouting & Downpipes • Colour Steel Continuous Spouting & Downpipes

Landscaping

Landscaping • Timber Decking or Concrete Paving, Fencing & Planting to Landscape Design Plan

Other Items

Electrical • Standard LED Recessed Lighting Electrical • Standard Double Plugs Electrical • Telecom, Data & TV Points in Lounge & Master Bedroom Letterbox • Letter Box to Council Approved Location Storage • All Wardrobes with Full Width Shelf & Hanger Rail Clothes Line • Fence Mounted Clothes Lines in Outdoor Space Hose tap • Rear Courtyard Front Door Lock • Smart Lock

Interior Scheme Options

Upgrade Options

Choice of two interior schemes:

1. Warm



Max Floor Legna Birch*



Carpet:

Miro Fog Grey

Kitchen Joinery:

Melteca Seal Grey



Melteca Planked

Urban Oak





Benchtop: Quantum Quartz Luna White Stone

Interior Walls:



Dulux Half Haast

LED Strip Lighting +\$650

Bosch Washer/Dryer

• Model: Bosch -

WVG28420AU

Serie I 6 Washer/Dryer

+\$2150

Optional upgrades available:

 Under overhead cabinets in kitchen and laundry.

Induction Hob +\$850

• Model: Panasonic – KY-R644CLEPG

Kitchen Pendant +\$400

• Black Rectangle Pendant Only available for kitchens with islands.

2. Light

* Or Similar

Flooring:





Flooring: Max Floor Legna Maple* Miro Snowfield

Carpet:

Kitchen Joinery: Melteca Malibu

Kitchen Joinery: Melteca Classic Oak

Benchtop: Quantum Quartz Luna White Stone

Interior Walls: Dulux Half Haast





Fridge +\$1200

• Model: LG – GB-335PL

• 335L capacity

TV Wall Mount Internal Cabling +\$700

• Ethernet, HDMI & power installed for wall mounting TV

Tiled Splashback in Kitchen & Laundry +\$1200

• White Subway Tile

Smart Home Package +\$2700

• Wifi mesh setup Internet from day one

- Echo Show & Echo Dot
- Smart thermostat
- Smart lighting in master bedroom



Get in touch

Shane Brocklebank Redcoats Professionals Lower Hutt

m +64 21 459 622e shane@redcoats.co.nzw www.faisandier.group



