

Indicative Perspective Block A

### 240 Stokes Valley Road Lower Hutt

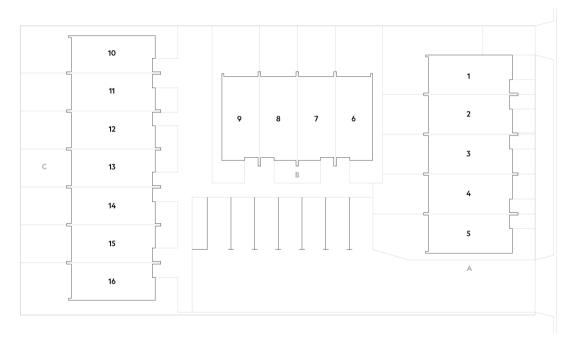
### At a Glance:

A total of 16 townhouses in three blocks: 16 x Two bedroom townhouses

- Open plan design with outdoor entertainment space
- High quality finishes and appliances
- 30m to closest bus stop
- Two minute walk to local shopping centre & cafes
- Easy access to local parks and playgrounds
- Local primary & intermediate schools within walking distance
- Clean, modern claddings and colour scheme
- Low maintenance living
- · Guest WC for all units
- Above code specification for insulation
- Fireproof (60min burn time) & soundproofing offers exceptional isolation between townhouses
- 12 month replacement guarantee on landscape planting

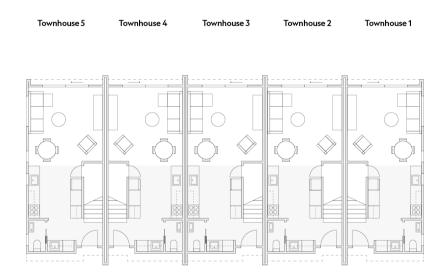
# 240 Stokes Valley Road





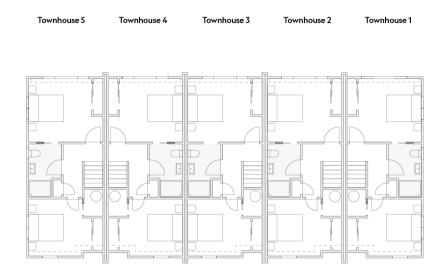
Stokes Valley Road

### Floorplans - Block A



**Lower Level** 

# Floorplans - Block A



**Upper Level** 

### **Elevations - Block A**





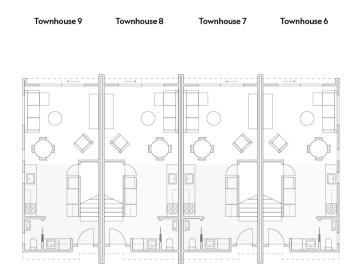
East North





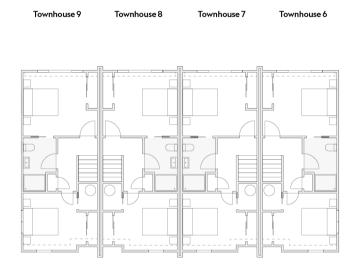
West South

## Floorplans - Block B



**Lower Level** 

## Floorplans - Block B



**Upper Level** 

### **Elevations - Block B**





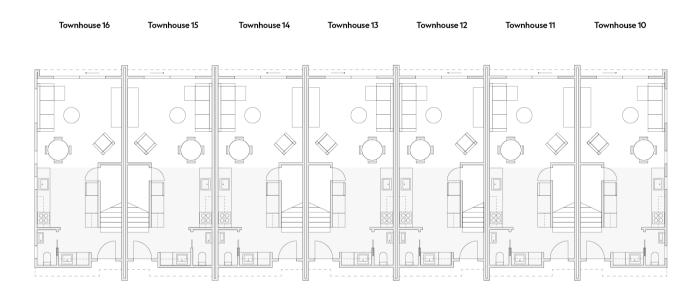
South East





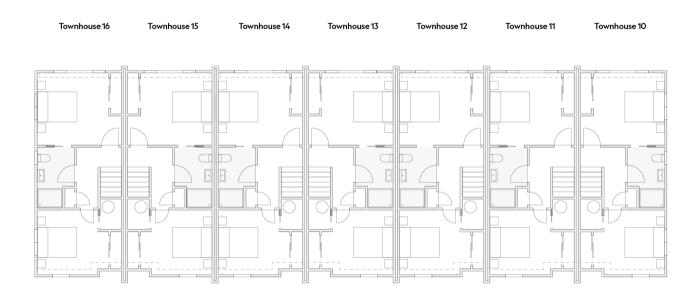
North West

### Floorplans - Block C



**Lower Level** 

### Floorplans - Block C



**Upper Level** 

### **Elevations - Block C**





North

East





West South

### Specifications\*

#### Kitchen

Bench Top • Engineered Stone Sink • Stainless Steel Sink

Sink Mixer • Levivi Range

Base Unit • Base Units High Standard Melteca

Hardware • Quality Drawer & Hinge Hardware (Soft Close) Oven • Panasonic Under Bench Oven HL-FN645SJPQ

Hob • Panasonic Ceramic Cooktop KY-R645RLIPQ

Dishwasher • Panasonic Dishwasher NP-6R2MUQNZ

Fitted Waste Bin • Fitted Waste Bin

#### Bathrooms

Shower • Acrylic shower liner, Glass Partition & Door

Shower Mixer • LeVivi Range

Slide Shower Head • LeVivi Range

Mirror • Polished Edge Mirror to suit vanity size

Toilet Suites • LeVivi Range

Tapware • Levivi Range

Bathroom Venting • Bathroom Mechanically Vented

Towel Rail • Wall Mounted Heated Towel Rail

Toilet Roll Holder

Vanity • LeVivi York 750mm Wall-Hung Vanity LEVYO7SSDWVWH LeVivi Surrey 600mm Wall-Hung Vanity LEVSUR600WHWH LeVivi Leeds 570mm Wall-Hung Vanity LEVLEE40WHDW

#### Windows & Doors

Windows & External Doors • All Windows & Exterior Doors Double Glazed Aluminium

Front Door • Aluminium Frame & Door

Internal Doors • Paint Quality Hollow Core Doors

Skirting & Architrave • Trim in Paint Quality Pine to Wet Areas, MDF Trim to Other Areas

Door Hardware . Schlage Medio Alba Satin Chrome

Bedroom Blinds • Block out roller blinds

#### Laundry

Modern Integrated Laundry Package • Joinery, Benchtop and Tapware to suit front-loading washer or washer/dryer.

#### Water

Water Heater • Rheem 180It Electric Water Cylinder 31218015

Plasterboard Linings & Trim Gib • Plastered to Level 4 Paint Finish

Heat Pump In Living Area • 5-6kw Heatpump

Wall Insulation • Premier Insulation R2.6 Wall Insulation 90mm

Ceiling Insulation • Premier Insulation R4.0 Ceiling Insulation 195mm

Party Walls Sound & Fire Insulation • INTEGRA Lightweight Concrete Inter-tenancy System with Double Sided R2.6 Wall Insulation 90mm

Scotia · Square Stop Rangehood • Ariston Undermount Rangehood ARUSZAX-L Trim • Level 4 Paint Finish

Splashback • Glass Splashback

Flooring

Heating

Lower Level: Kitchen, Guest WC • Woodgrain Vinyl Plank

Living, Bedrooms, Hallway, Stairs, Wardrobes & Cupboards • Miro Carpet 50oz Cutpile

Underlay • Sleepyhead 10mm/90kg

Upper Level Bathrooms & Ensuites • Woodgrain Vinvl Plank

#### Cladding & Roofing

Cladding • Resene Rockcote INTEGRA Lightweight Concrete Facade System

Cladding • Cedar or Truwood® vertical and horizontal cladding

Roofing • Five Rib Longrun Roofing System

Spouting & Downpipes • Colour Steel Continuous Spouting & Downpipes

#### Landscaping

Landscaping • Timber Decking or Concrete Paving, Fencing & Planting to Landscape Design Plan

### Other Items

Electrical • Standard LED Recessed Lighting

Electrical • Standard Double Plugs

Electrical • Telecom, Data & TV Points in Lounge & Master Bedroom

Letterbox • Letter Box to Council Approved Location

Storage • All Wardrobes with Full Width Shelf & Hanger Rail Clothes Line • Fence Mounted Clothes Lines in Outdoor Space

Hose tap . Rear Courtvard

Front Door Lock • Smart Lock

"Some products may become unavavilable or discontinued during the course of construction. In situations where a product is no longer suitable we will substitute for a product of the same or geater value.

### **Interior Scheme Options**

#### Choice of two interior schemes:

#### 1. Warm



Max Floor Legna Birch\*



Carpet:

Miro Fog Grey



Kitchen Joinery Melteca Seal Grey



Kitchen Joinery Melteca Planked Hrhan ∩ak



Benchton: Quantum Quartz Luna White Stone



Interior Walls Dulux Half Haast

#### 2. Light



Max Floor Legna Maple\* Miro Snowfield



Carnet



Kitchen Joinens Melteca Malibu



Kitchen Joinery: Melteca Classic Oak



Renchton: Quantum Quartz Luna White Stone



Interior Walls: Dulux Half Haast

#### 3. Soft



Max Floor Legna Maple\* Miro Fog Grey



Kitchen Joinery: Melteca Seal Grev



Kitchen Joinery: Melteca Seal Grey



Quantum Quartz Tornado Stone

Dulux Half Haast

### **Upgrade Options**

### Optional upgrades available:

Bosch Washer/Dryer

• Model: Bosch -Serie I 6 Washer/Drver WVG28420AU

#### **LED Strip Lighting** +\$650

 Under overhead cabinets in kitchen and laundry.

Induction Hob

• Model: Panasonic -KY-R644CLEPG

#### Kitchen Pendant +\$400

 Black Rectangle Pendant Only available for kitchens with islands.

Fridge +\$1200

• Model: LG -GB-335PL • 335L capacity

TV Wall Mount Internal Cabling +\$700

#### • HDMI & power installed · Ring video doorbell for wall mounting TV

 Echo Show Home Hub · Integration with smart lock

Setup & tech support

Tiled Splashback in

Kitchen & Laundry +\$1200

• White Subway Tile

Smart Security

Essentials

+\$950



Carpet:





Over hench



Interior Walls: