



2 • DETAILED PLANS DOCUMENT

Exterior Render



3 • DETAILED PLANS DOCUMENT

Interior Render



4 • DETAILED PLANS DOCUMENT

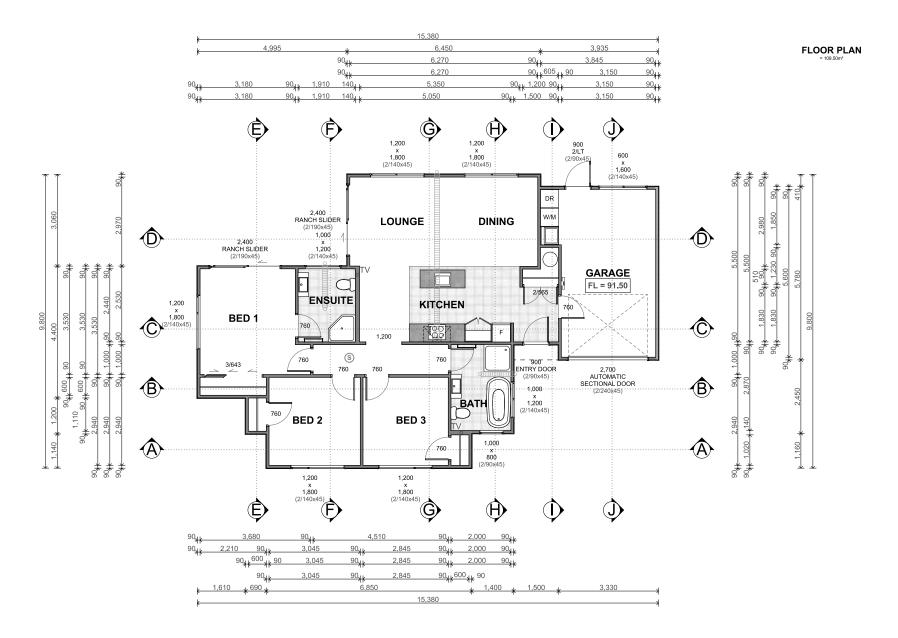
Site Plan



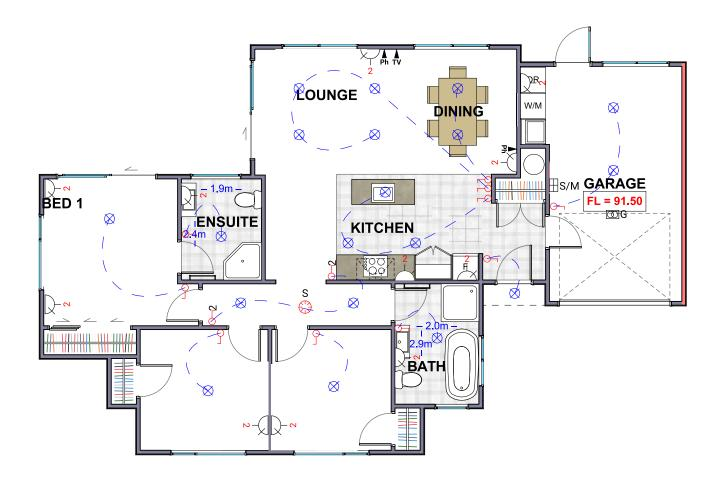








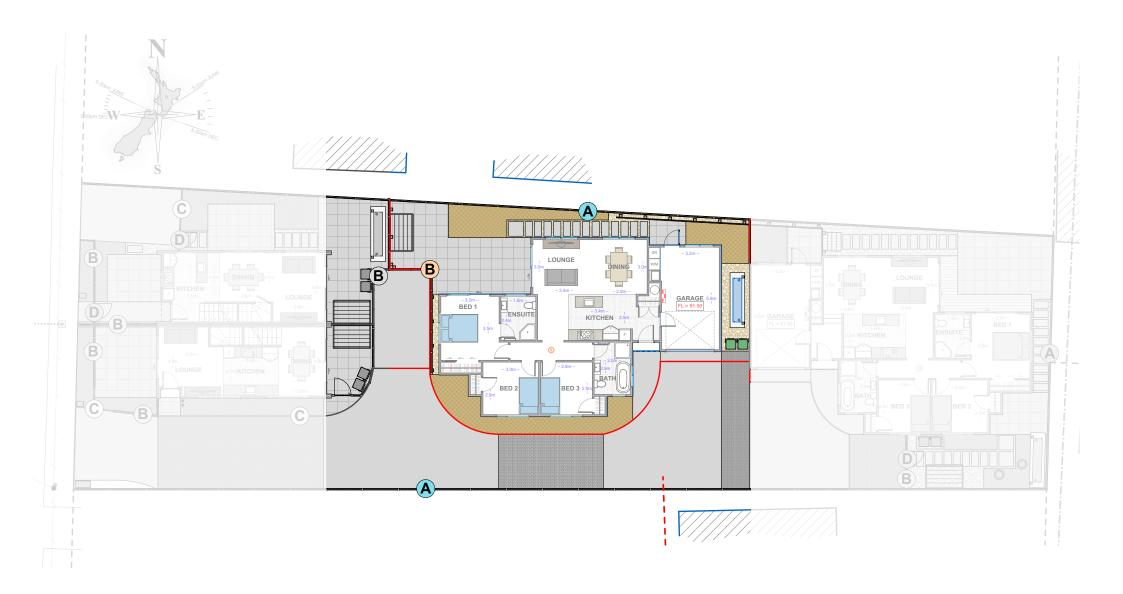
6 • DETAILED PLANS DOCUMENT



<b>-</b>	Light switch	⊞s/M	Smart Meter	E	Extractor fan
2-0	Two way light switch	<b></b> GG	Garage door motor	Ph	Phone outlet
Ø	Recessed downlight	s	Smoke detector	<b>Å</b>	Television outlet
D-4	Power point	E	Extractor fan		

7 • DETAILED PLANS DOCUMENT

Electrical Plan



8 • DETAILED PLANS DOCUMENT

Landscape Plan

	Product	Colour/Finish
EXTERIOR		
Roof	Colorsteel Corrugated	Flaxpod
Fascia/Barge Boards	Colorsteel	Flaxpod
Spouting	Colorsteel	Flaxpod
Downpipes	Colorsteel	Flaxpod or Ironsand
Retention Tanks	ThinTanks	Surf Mist
Soffits/Eaves	Painted	Wattyl Enclose Half
Cladding 1	Linea weatherboard, painted	Wattyl Enclose Half
Cladding 2	Stria (horizontal) cladding, painted	Wattyl Hippo Double
Concrete Letterbox	Painted	Wattyl Hippo Double
Garage Door	Dominator Milano smooth	Flaxpod
Garage Door Reveal	Timber, painted	Wattyl Enclose Half
Aluminium Joinery (with clear glass)	Powdercoated	Silver Pearl
Front Door	Vertical Groove	Flaxpod
Front Door Handle	Residential Lever Hardware	Powdercoat finish matched to door
(Residential Hardware to all aluminium	n joinery is colour matched to joinery)	



All colour swatches are indicative only